





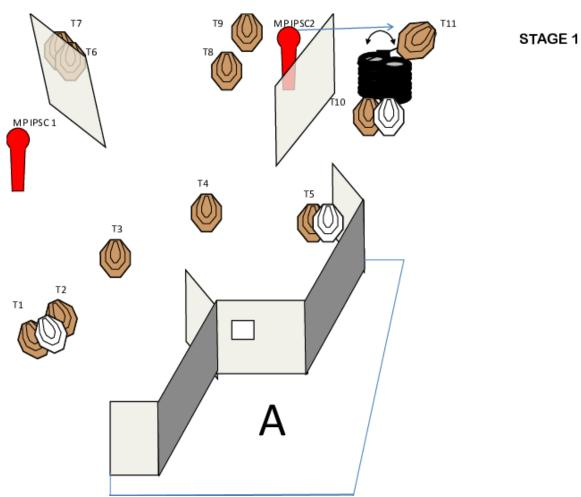
13-14 IV 2019

Drużbice Sigma-Shooting Shooting Range



Stage 1



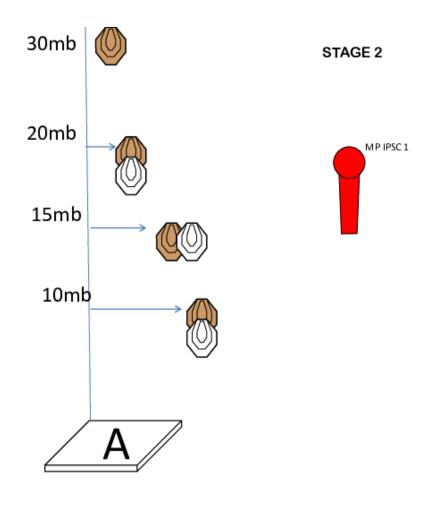


Targets	IPSC Targets	11
	IPSC Mini Poppers	2
	No Shoots	3
Number of rounds to be	24	
scored		
Firearm Ready Condition		
Start Position	Standing within the designated area	
Time Starts	Audible signal	
Procedure	At the start signal engage targets from within the designated area. Mini Poppers MP2 activates target T11. Target T11 stays visible to the end	



Stage 2



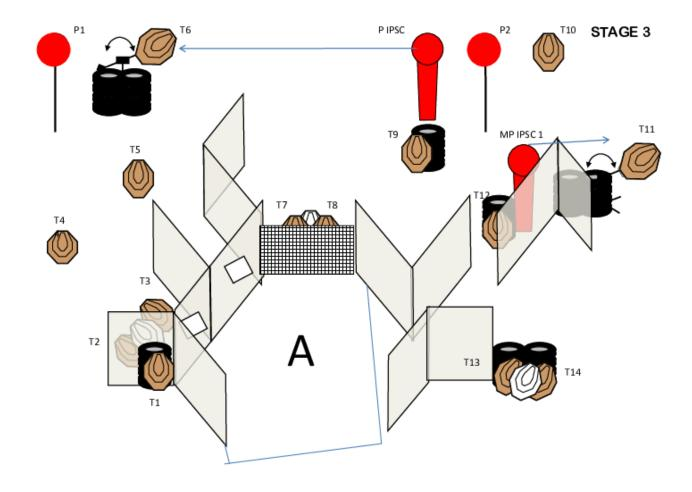


	IPSC Targets	4
Targets	IPSC Mini Poppers	1
	No Shoots	3
Number of rounds to be	9	
scored		
Firearm Ready Condition		
Start Position	Standing within the designated area	
Time Starts	Audible signal	
Procedure	At the start signal engage targets from within the designated area	







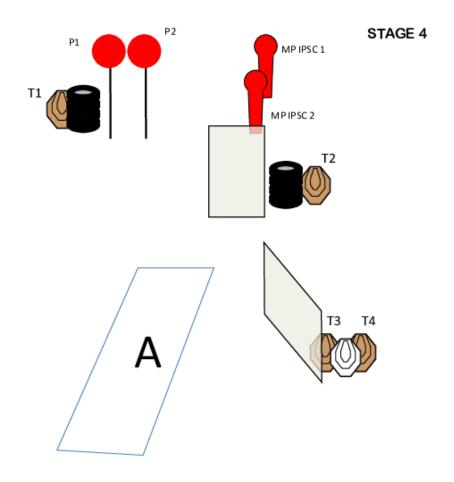


Targets	IPSC Targets	14
	IPSC Mini Poppers	1
	IPSC Poppers	1
	IPSC Metal Plates	2
	No Shoots	3
Number of rounds to be	32	
scored		
Firearm Ready Condition		
Start Position	Standing within the designated area	
Time Starts	Audible signal	
Procedure	At the start signal engage targets from within the designated area. IPSC Popper activates target T6. Target T6 stays visible to the end. IPSC Mini Popper MP1 activates target T11. Target T11 stays visible to the end	









Targets	IPSC Targets	4
	IPSC Metal Plates	2
	IPSC Mini Poppers	2
	No Shoots	1
Number of rounds to be	12	
scored		
Firearm Ready Condition		
Start Position	Standing within the designated area	
Time Starts	Audible signal	
Procedure	At the start signal engage targets from within the designated area	

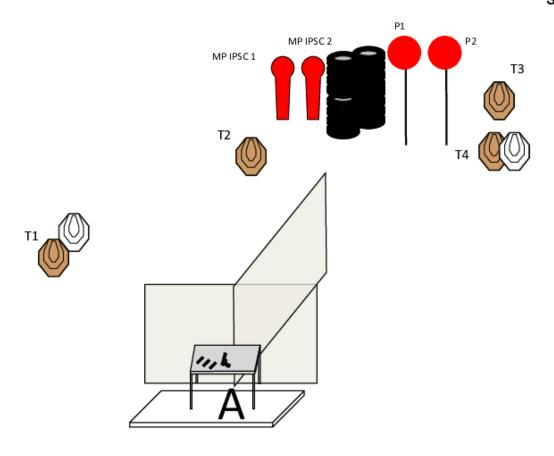


Stage 5





STAGE 5

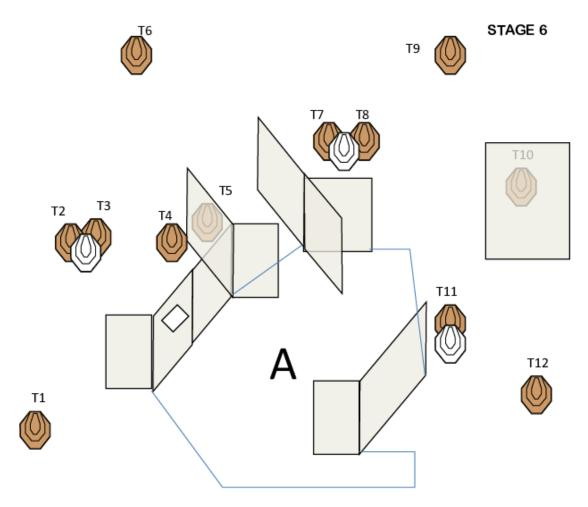


Targets	IPSC Targets	4
	IPSC Metal Plates	2
	IPSC Mini Poppers	2
Number of rounds to be scored	12	
Firearm Ready Condition	Firearm is on the table on the marker, muzzle is pointed downrange, firearm with empty chamber and empty magwell. All needed magazines are on the table	
Start Position	Standing within the designated area with wrists and hands above	
	the shoulders and fully visible from behind	
Time Starts	Audible signal	
Procedure	At the start signal engage targets from within the designated area	







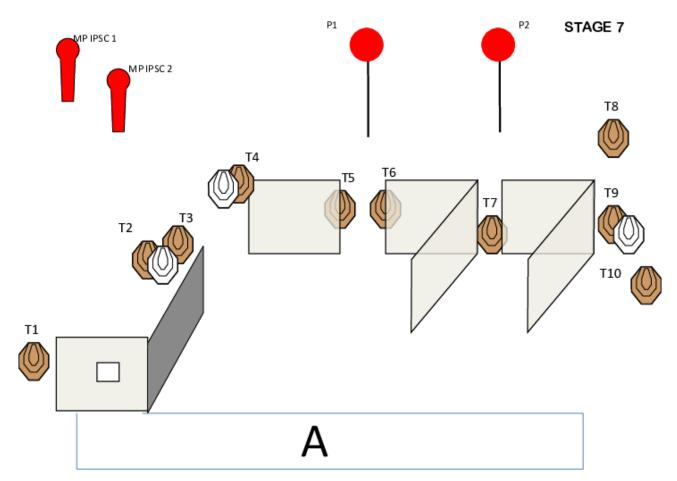


Targets	IPSC Targets	12
	No Shoots	3
Number of rounds to be scored	24	
Firearm Ready Condition		
Start Position	Standing within the designated area	
Time Starts	Audible signal	
Procedure	At the start signal engage targets from within the designated area	

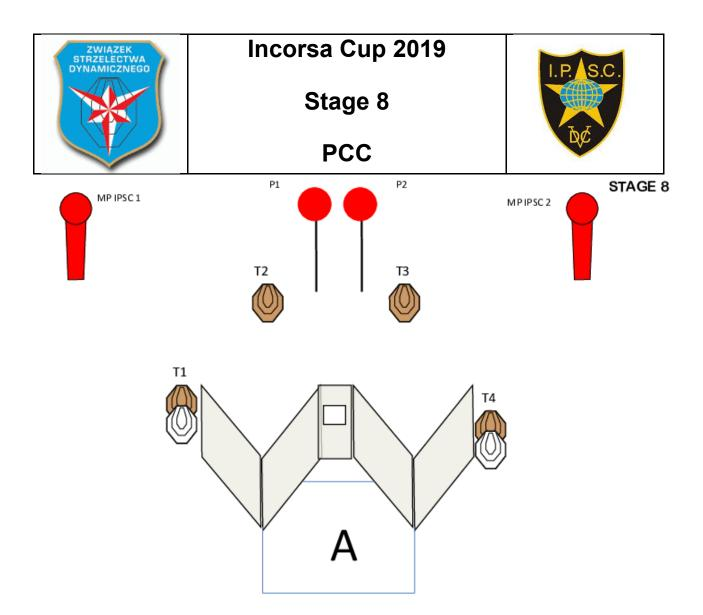


Stage 7





Targets	IPSC Targets	20
	IPSC Mini Poppers	2
	IPSC Metal Plates	2
	No Shoots	3
Number of rounds to be	12	
scored		
Firearm Ready Condition		
Start Position	Standing within the designated area	
Time Starts	Audible signal	
Procedure	At the start signal engage targets from within the designated area	

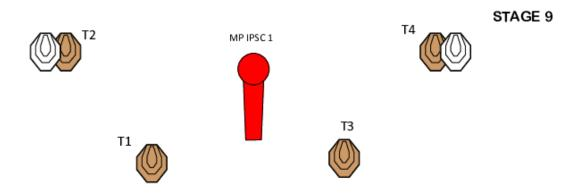


Targets	IPSC Targets	4
	IPSC Mini Poppers	2
	IPSC Metal Plates	2
	No Shoots	2
Number of rounds to be	12	
scored		
Firearm Ready Condition		
Start Position	Standing within the designated area	
Time Starts	Audible signal	
Procedure	At the start signal engage targets from within the designated area	



Stage 9





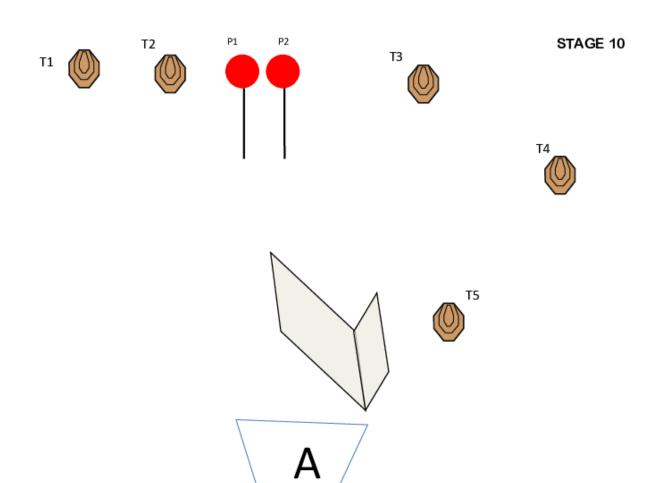


Targets	IPSC Targets	4
	IPSC Mini Poppers	1
	No Shoots	2
Number of rounds to be	12	
scored		
Firearm Ready Condition	Firearm is on the table on the marker, muzzle is pointed downrange, firearm with empty chamber and empty magwell. All needed magazines are on the table	
Start Position	Standing within the designated area	
Time Starts	Audible signal	
Procedure	At the start signal engage targets from within the designated area.	







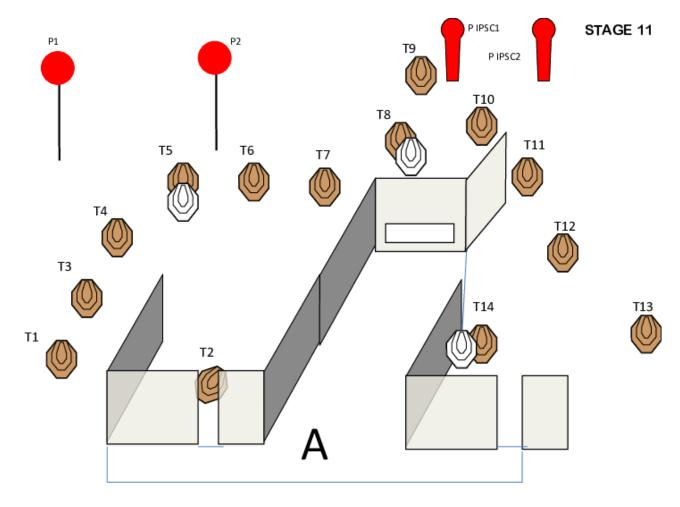


Targets	IPSC Targets	5
	IPSC Metal Plates	2
Number of rounds to be	12	
scored		
Firearm Ready Condition		
Start Position	Standing within the designated area	
Time Starts	Audible signal	
Procedure	At the start signal engage targets from within the designated area	



Stage 11



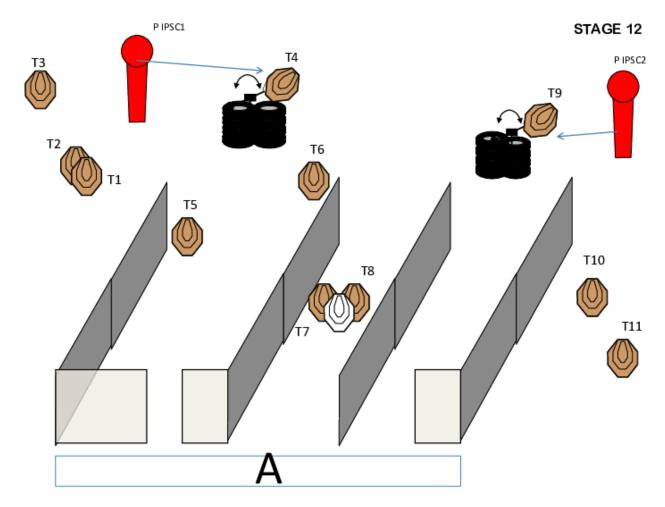


Targets	IPSC Targets	14
	IPSC Poppers	2
	IPSC Metal Plates	2
	No Shoots	3
Number of rounds to be	32	
scored		
Firearm Ready Condition		
Start Position	Standing within the designated area	
Time Starts	Audible signal	
Procedure	At the start signal engage targets from within the designated area	









Targets	IPSC Targets	11
	IPSC Poppers	2
	No Shoots	1
Number of rounds to be	24	
scored		
Firearm Ready Condition		
Start Position	Standing within the designated area	
Time Starts	Audible signal	
Procedure	At the start signal engage targets from within the designated area. IPSC Popper 1 activates target T4. Target T4 stays visible to the end. IPSC Popper 2 activates target T9. Target T9 stays visible to the end	