

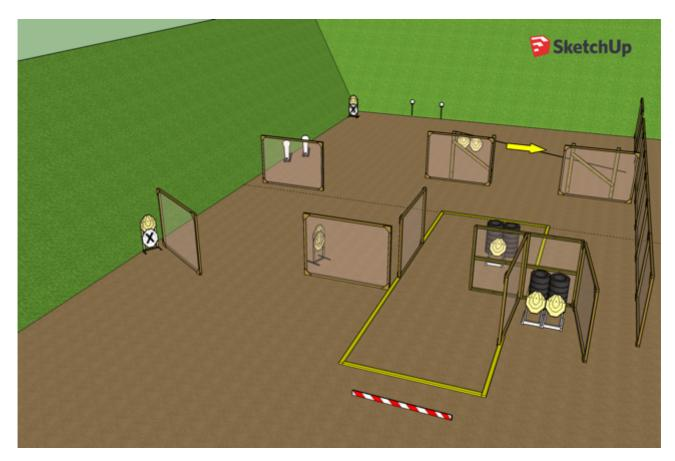
PCC 10-11 VIII 2019

Drużbice Sigma-Shooting Shooting Range










| Targets | IPSC Targets | 9 |
|-------------------------|--|---|
| | IPSC Mini Poppers | 2 |
| | IPSC Metal Plates | 2 |
| | No Shoots | 2 |
| Minimum number of | 22 | |
| rounds | | |
| Firearm Ready Condition | Loaded (Option 1): magazine filled and fitted (if applicable), chamber loaded, hammer and/or sear cocked and safety catch applied (if the firearm is designed to have one) | |
| Start Position | Standing within the designated area | |
| Time Starts | Audible signal | |
| Procedure | At the start signal engage targets. Mini Poppers activates moving targets. The moving targets are disappearing | |







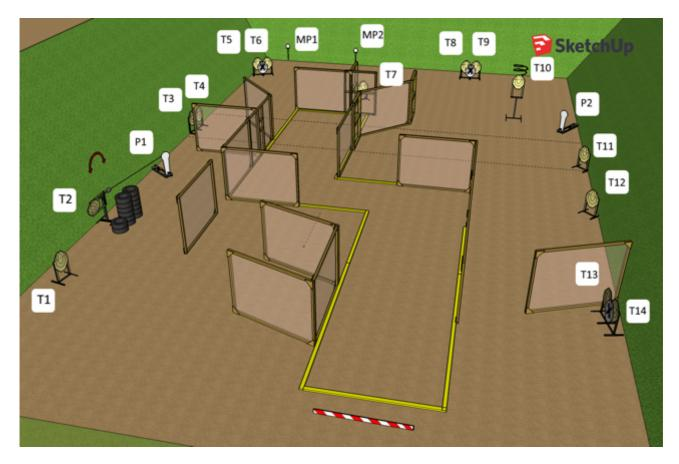


| | IPSC Targets | 2 |
|--------------------------|--|---|
| | IPSC Mini Poppers | 4 |
| Targets | | |
| Minimum number of rounds | 8 | |
| Firearm Ready Condition | Loaded (Option 1): magazine filled and fitted (if applicable), chamber loaded, hammer and/or sear cocked and safety catch applied (if the firearm is designed to have one) | |
| Start Position | Standing within the designated area | |
| Time Starts | Audible signal | |
| Procedure | At the start signal engage targets | |







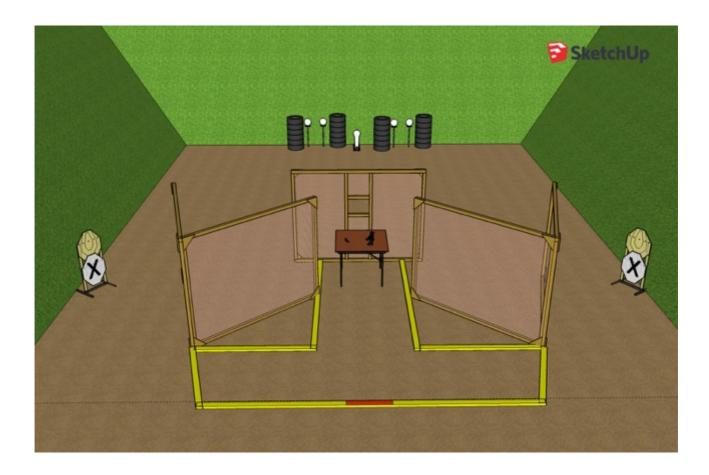


| Targets | IPSC Targets | 14 |
|--------------------------|--|----|
| | IPSC Mini Poppers | 2 |
| | IPSC Metal Plates | 2 |
| | No Shoots | 3 |
| Minimum number of rounds | 32 | |
| Firearm Ready Condition | Loaded (Option 1): magazine filled and fitted (if applicable), chamber loaded, hammer and/or sear cocked and safety catch applied (if the firearm is designed to have one) | |
| Start Position | Standing within the designated area | |
| Time Starts | Audible signal | |
| Procedure | At the start signal engage targets. Mini Popper P1 activates target T2. Target T2 stays visible to the end. Mini Popper P2 activates target T10. The moving target T10 is disappearing | |







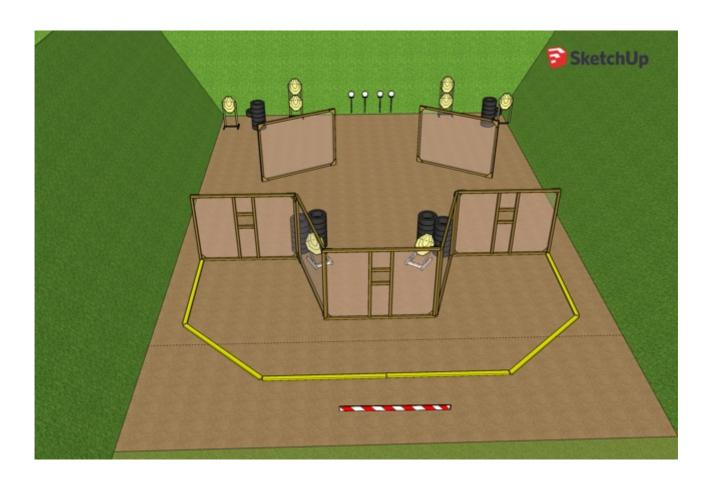


| Targets | IPSC Targets | 2 |
|--------------------------|---|---|
| | IPSC Metal Plates | 4 |
| | IPSC Mini Poppers | 1 |
| | No Shoots | 2 |
| Minimum number of rounds | 9 | |
| Firearm Ready Condition | Firearm is on the table on the marker, muzzle is pointed downrange, firearm with empty chamber and empty magwell. All needed magazines are on the table | |
| Start Position | Standing with heels against the marks as demonstrated | |
| Time Starts | Audible signal | |
| Procedure | At the start signal engage targets | |







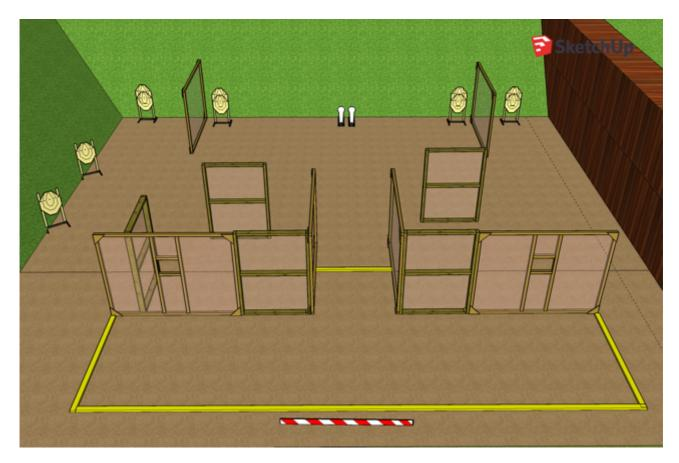


| Targets | IPSC Targets | 8 |
|-------------------------|--|--------|
| | IPSC Metal Plates | 4 |
| Minimum number of | 20 | |
| rounds | | |
| Firearm Ready Condition | Loaded (Option 1): magazine filled and fitted (if applicable), chamber loaded, hammer and/or sear cocked and safety catch applied (if the firearm is designed to have one) | |
| Start Position | Standing within the designate | d area |
| Time Starts | Audible signal | |
| Procedure | At the start signal engage targets | |







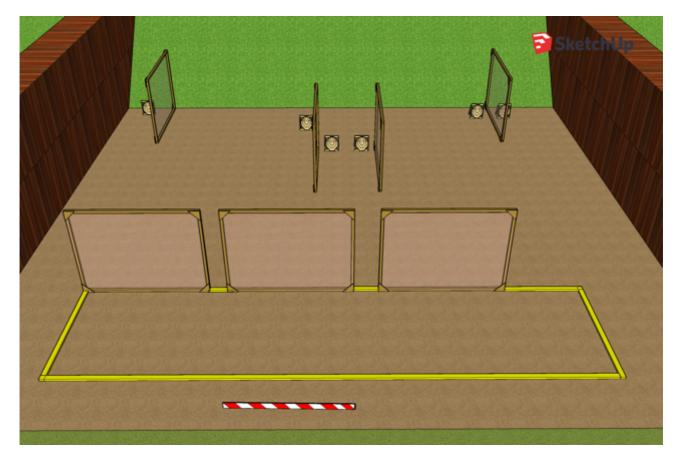


| Targets | IPSC Targets | 10 |
|--------------------------|--|--------|
| | IPSC Mini Poppers | 2 |
| Minimum number of rounds | 22 | |
| Firearm Ready Condition | Loaded (Option 1): magazine filled and fitted (if applicable), chamber loaded, hammer and/or sear cocked and safety catch applied (if the firearm is designed to have one) | |
| Start Position | Standing within the designate | d area |
| Time Starts | Audible signal | |
| Procedure | At the start signal engage targets | |







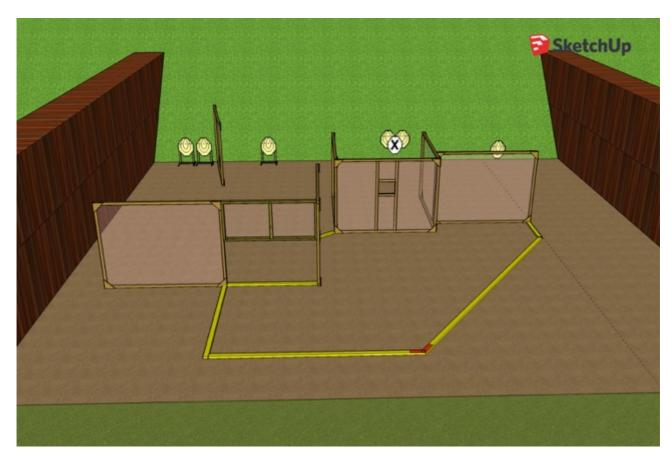


| Targets | IPSC Mini Targets | 6 |
|--------------------------|--|---|
| Minimum number of rounds | 12 | |
| Firearm Ready Condition | Loaded (Option 1): magazine filled and fitted (if applicable), chamber loaded, hammer and/or sear cocked and safety catch applied (if the firearm is designed to have one) | |
| Start Position | Standing within the designated area | |
| Time Starts | Audible signal | |
| Procedure | At the start signal engage targets | |







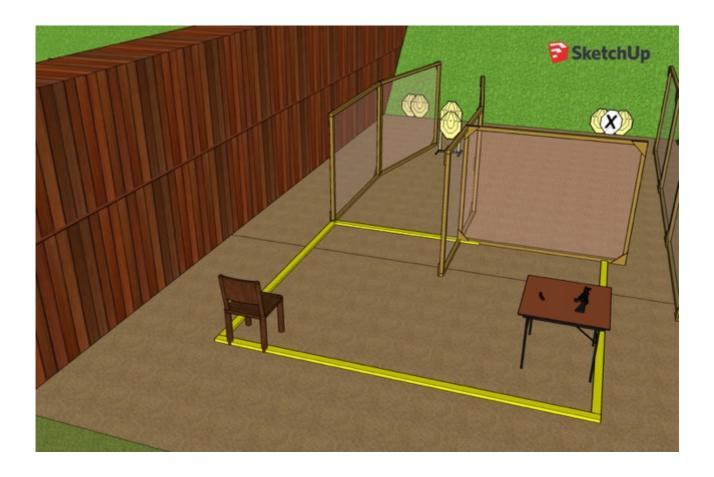


| Targets | IPSC Targets | 6 |
|--------------------------|--|--------------------------|
| | No Shoots | 1 |
| Minimum number of rounds | 12 | |
| Firearm Ready Condition | Loaded (Option 1): magazine filled and fitted (if applicable), chamber loaded, hammer and/or sear cocked and safety catch applied (if the firearm is designed to have one) | |
| Start Position | Standing with heels against the | ne marks as demonstrated |
| Time Starts | Audible signal | |
| Procedure | At the start signal engage targets | |







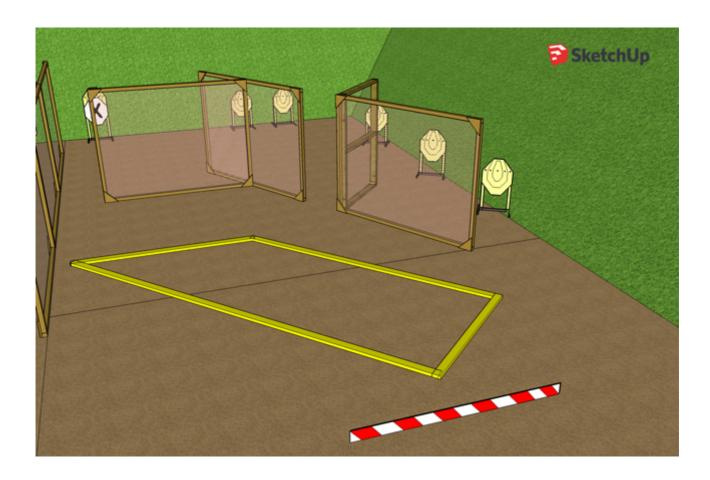


| Targets | IPSC Targets | 6 |
|--------------------------|---|---|
| | No Shoots | 1 |
| Minimum number of rounds | 12 | |
| Firearm Ready Condition | Firearm is on the table on the marker, muzzle is pointed downrange, firearm with empty chamber and empty magwell. All needed magazines are on the table | |
| Start Position | Sitting on the chair, facing downrange, both hands are on laps | |
| Time Starts | Audible signal | |
| Procedure | At the start signal engage targets . | |







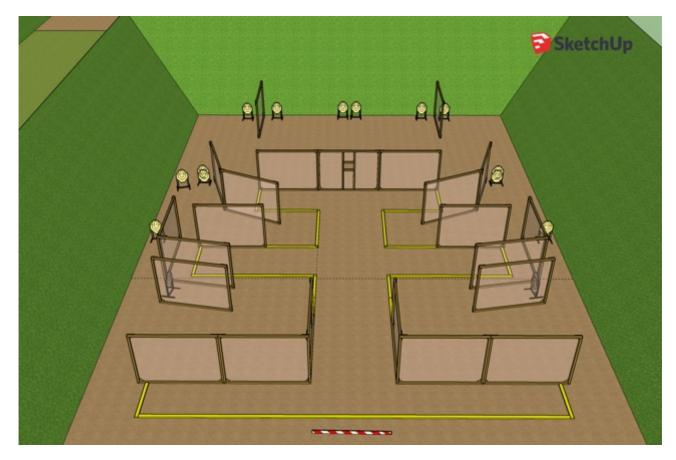


| Targets | IPSC Targets | 6 |
|-------------------------|--|---|
| | No Shoots | 1 |
| Minimum number of | 12 | |
| rounds | | |
| Firearm Ready Condition | Loaded (Option 1): magazine filled and fitted (if applicable), chamber loaded, hammer and/or sear cocked and safety catch applied (if the firearm is designed to have one) | |
| Start Position | Standing within the designated area | |
| Time Starts | Audible signal | |
| Procedure | At the start signal engage targets | |







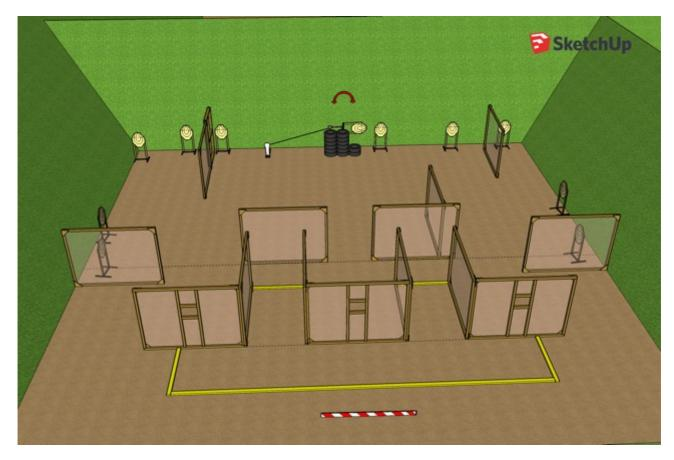


| Targets | IPSC Targets | 16 |
|--------------------------|--|----|
| Minimum number of rounds | 32 | |
| Firearm Ready Condition | Loaded (Option 1): magazine filled and fitted (if applicable), chamber loaded, hammer and/or sear cocked and safety catch applied (if the firearm is designed to have one) | |
| Start Position | Standing within the designated area | |
| Time Starts | Audible signal | |
| Procedure | At the start signal engage targets | |









| Targets | IPSC Targets | 11 |
|--------------------------|--|--|
| | IPSC Mini Poppers | 1 |
| Minimum number of rounds | 24 | |
| Firearm Ready Condition | Loaded (Option 1): magazine filled and fitted (if applicable), chamber loaded, hammer and/or sear cocked and safety catch applied (if the firearm is designed to have one) | |
| Start Position | Standing within the designate | d area |
| Time Starts | Audible signal | |
| Procedure | At the start signal engage targ target T1. Target T1 stays visi | gets . IPSC Mini Popper 1 activates ble to the end |