



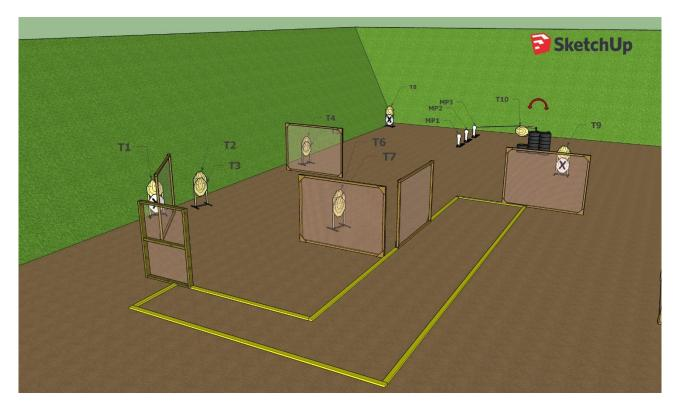


28-29 III 2020

Drużbice Sigma-Shooting Shooting Range



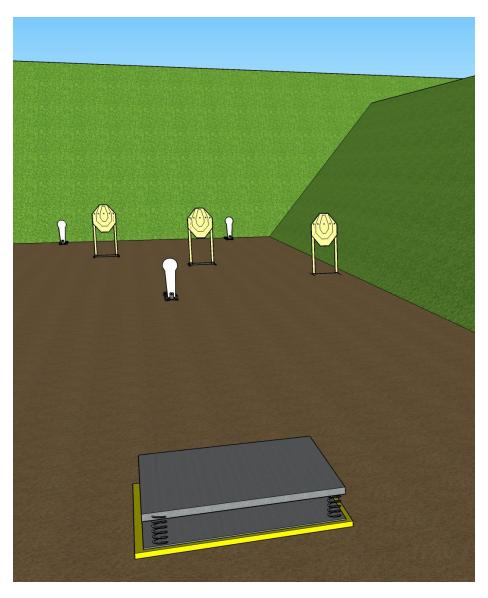




Targets	IPSC Targets	10
	IPSC Mini Poppers	3
	No Shoots	3
Number of rounds to be	23	
scored		
Handgun Ready		
Condition		
Start Position	Standing within the designated area	
Time Starts	Audible signal	
Procedure	At the start signal engage targets. Mini Popper MP3 activates target T10. Target T10 stays visible to the end	



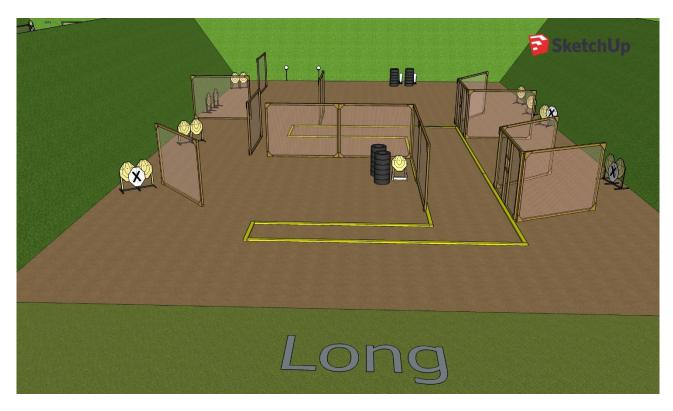




Targets	IPSC Targets IPSC Mini Poppers	3
largoto	ii oc wiiii i oppeis	3
Number of rounds to be scored	9	
Handgun Ready Condition	Handgun holstered, chamber and magwell empty	
Start Position	Standing on the platform	
Time Starts	Audible signal	
Procedure	At the start signal engage staying on the platform	



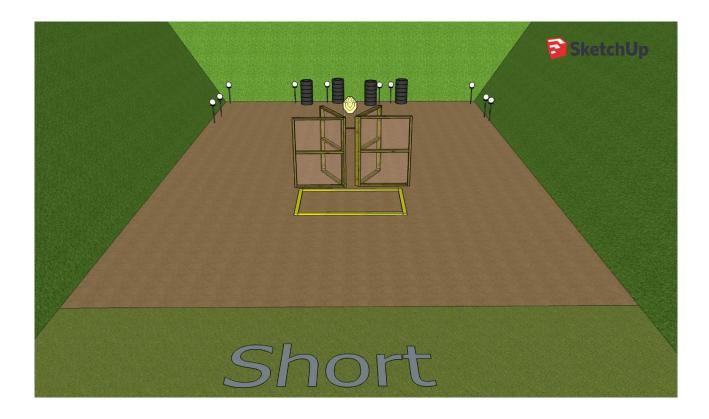




Targets	IPSC Targets	14
	IPSC Mini Poppers	2
	IPSC Metal Plates	2
	No Shoots	3
Number of rounds to be	32	
scored		
Handgun Ready		
Condition		
Start Position	Standing within the designated area	
Time Starts	Audible signal	
Procedure	At the start signal engage targets.	



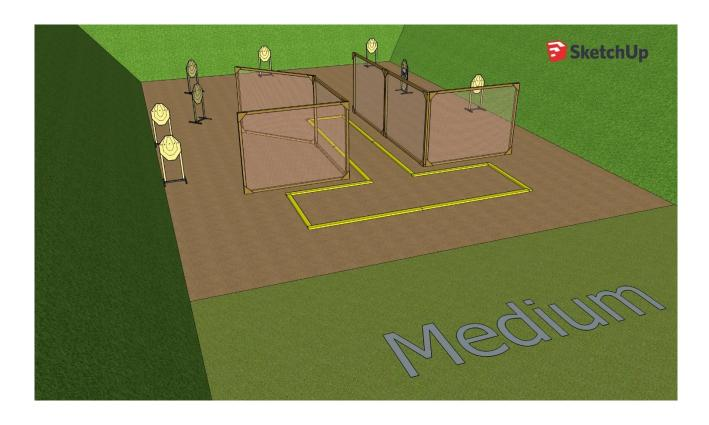




Targets	IPSC Targets	4
	IPSC Metal Plates	2
	IPSC Mini Poppers	2
	No Shoots	1
Number of rounds to be	12	
scored		
Handgun Ready		
Condition		
Start Position	Standing within the designated area	
Time Starts	Audible signal	
Procedure	At the start signal engage targets	



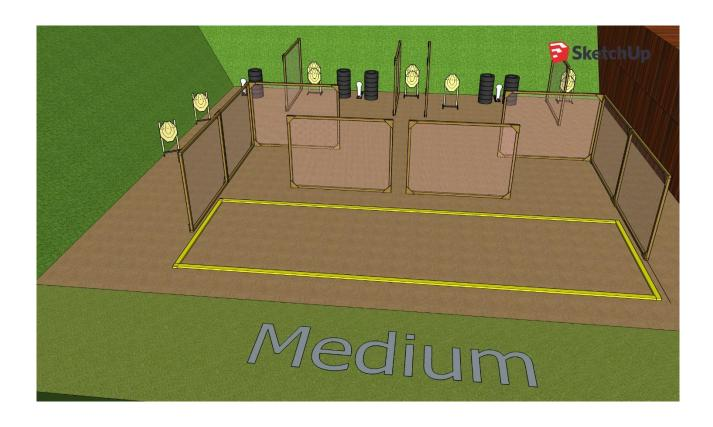




Targets	IPSC Targets	9
	No Shoots	1
Number of rounds to be scored	18	
Handgun Ready Condition		
Start Position	Standing within the designated area	
Time Starts	Audible signal	
Procedure	At the start signal engage targets	



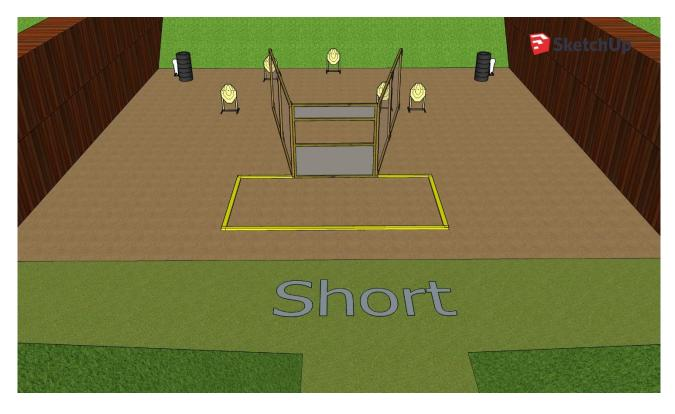




Targets	IPSC Targets	9
	IPSC Mini Poppers	3
Number of rounds to be	21	
scored		
Handgun Ready		
Condition		
Start Position	Standing within the designate	ed area
Time Starts	Audible signal	
Procedure	At the start signal engage tar	gets



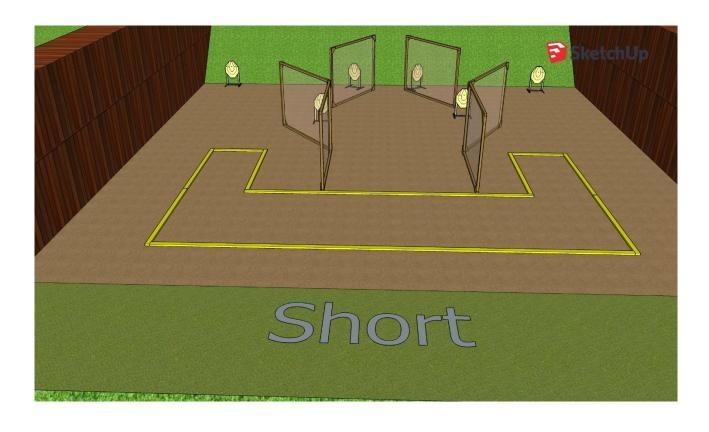




Targets	IPSC Targets	5
	IPSC Mini Poppers	2
Number of rounds to be	12	
scored		
Handgun Ready		
Condition		
Start Position	Standing within the designate	ed area
Time Starts	Audible signal	
Procedure	At the start signal engage tare	gets



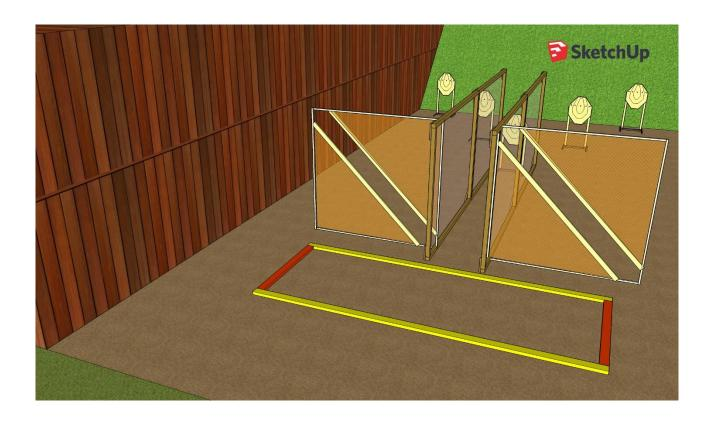




Targets	IPSC Targets	6
Number of rounds to be	12	
scored		
Handgun Ready		
Condition		
Start Position	Standing within the designate	d area
Time Starts	Audible signal	
Procedure	At the start signal engage targ	gets



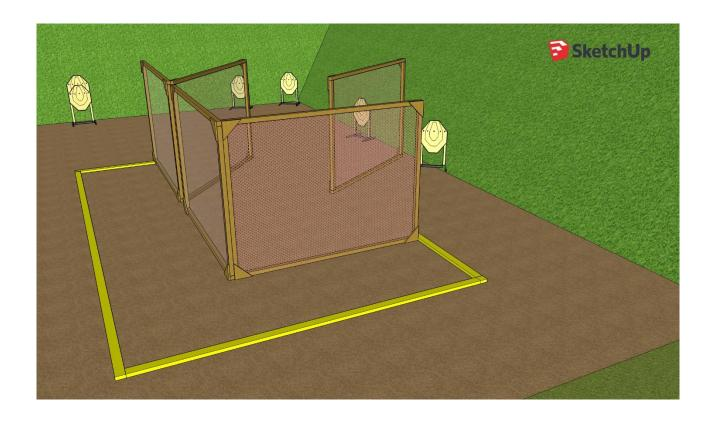




Targets	IPSC Targets	5
Number of rounds to be	10	
scored		
Handgun Ready		
Condition		
Start Position	Standing within the designated area with left or right foot touching marker as demonstrated	
Time Starts	Audible signal	
Procedure	At the start signal engage targets.	



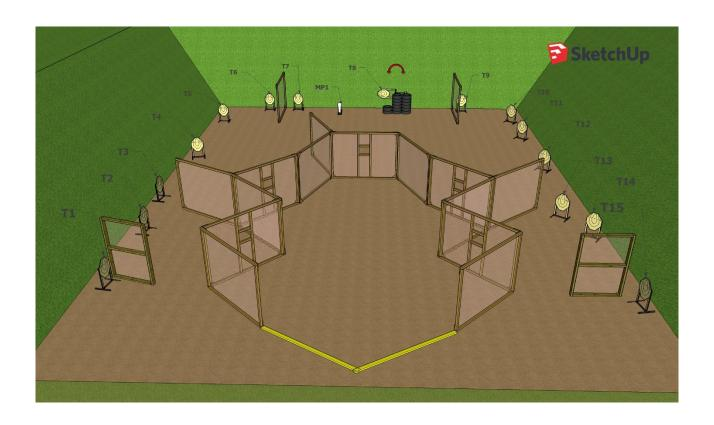




Targets	IPSC Targets	6
Number of rounds to be	12	
scored		
Handgun Ready		
Condition		
Start Position	Standing within the designate	d area
Time Starts	Audible signal	
Procedure	At the start signal engage targets	



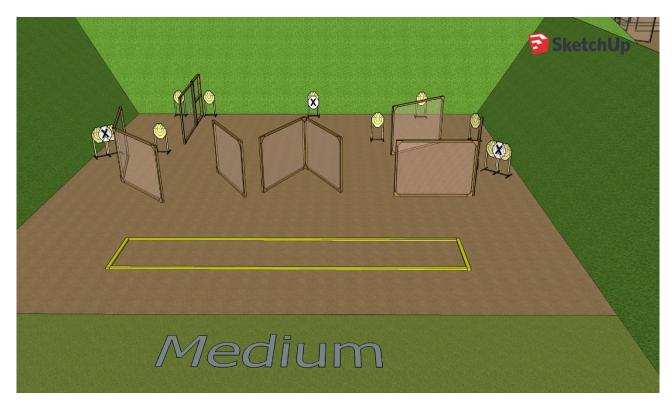




Targets	IPSC Targets	15
	IPSC Mini Poppers	1
Number of rounds to be scored	31	
Handgun Ready Condition		
Start Position	Standing within the designated area	
Time Starts	Audible signal	
Procedure	At the start signal engage targets. Mini Popper MP1 activates target T8. Target T8 stays visible to the end	







Targets	IPSC Targets	11
	No Shoots	3
Number of rounds to be	24	
scored		
Handgun Ready		
Condition		
Start Position	Standing within the designated area	
Time Starts	Audible signal	
Procedure	At the start signal engage targets	