





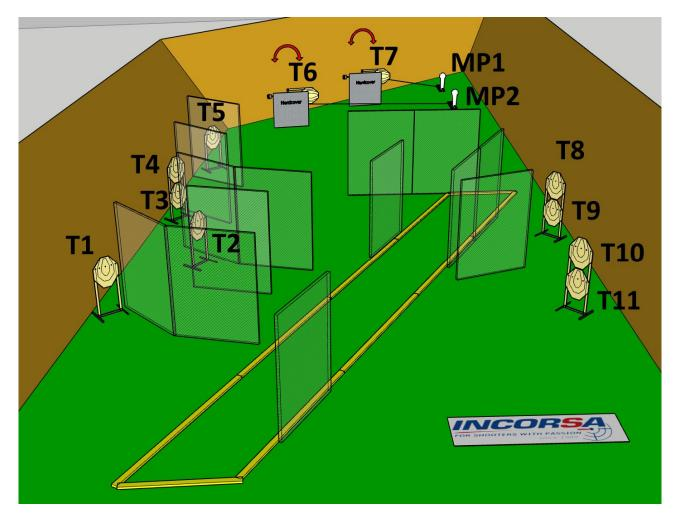


5-6 VI 2021

Gierałtowice Target Alfa Silesia Shooting Range



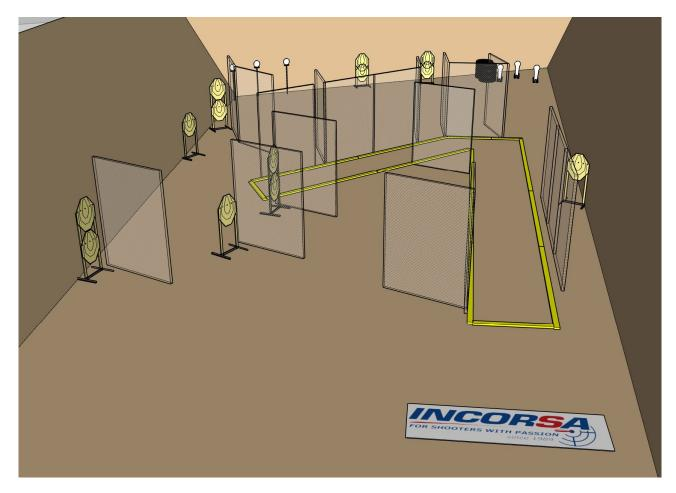




Targets	IPSC Targets	11
	IPSC Mini Poppers	2
Number of rounds to be	24	
scored		
Handgun Ready		
Condition		
Start Position	Standing within the designated area as demonstrated	
Time Starts	Audible signal	
Procedure	At the start signal engage targets. Mini Popper MP1 activates	
		ible to the end. Mini Popper MP2
	activates target T6. Target T6 stays visible to the end.	



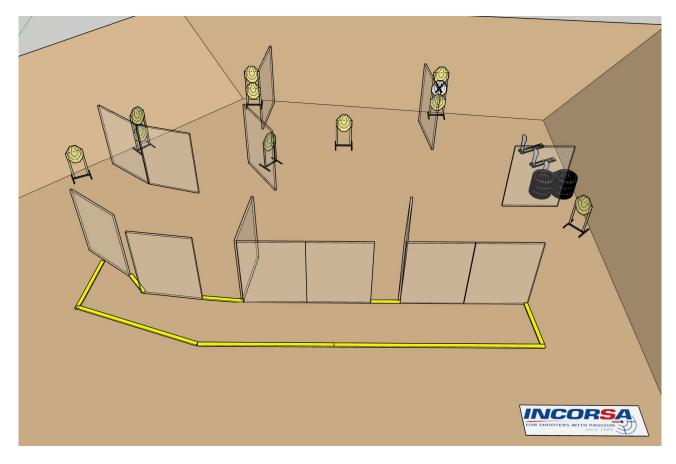




	IPSC Targets	13
Targets	IPSC Mini Poppers	3
	IPSC Metal Plates	3
Number of rounds to be scored	32	
Handgun Ready Condition		
Start Position	Standing within the designated area as demonstrated	
Time Starts	Audible signal	
Procedure	At the start signal engage targets.	



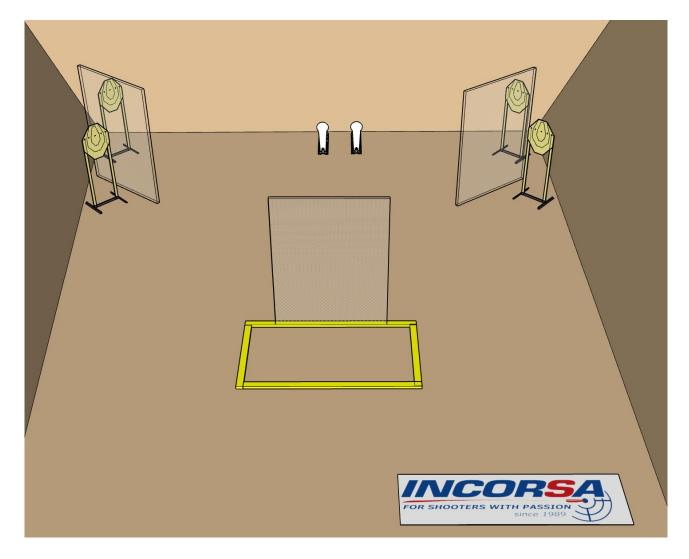




Targets	IPSC Targets	10
	IPSC Mini Poppers	3
	No Shoots	1
Number of rounds to be scored	23	
Handgun Ready Condition		
Start Position	Standing within the designated area as demonstrated	
Time Starts	Audible signal	
Procedure	At the start signal engage targets.	



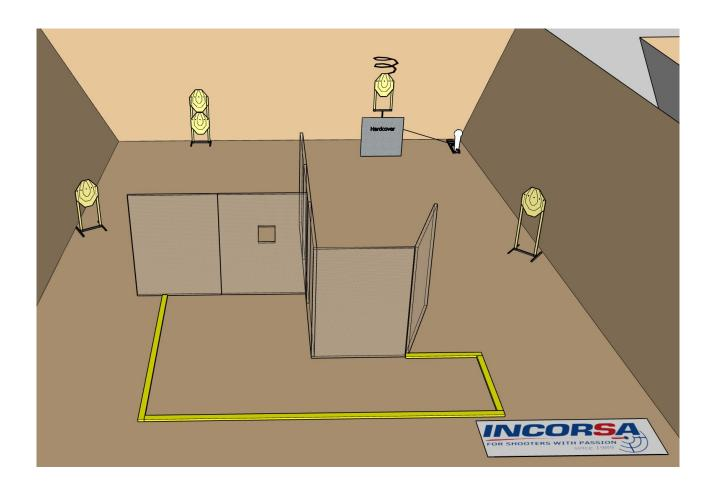




Targets	IPSC Targets	4
	IPSC Mini Poppers	2
Number of rounds to be scored	10	
Handgun Ready Condition		
Start Position	Standing within the designated area as demonstrated	
Time Starts	Audible signal	
Procedure	At the start signal engage targets	



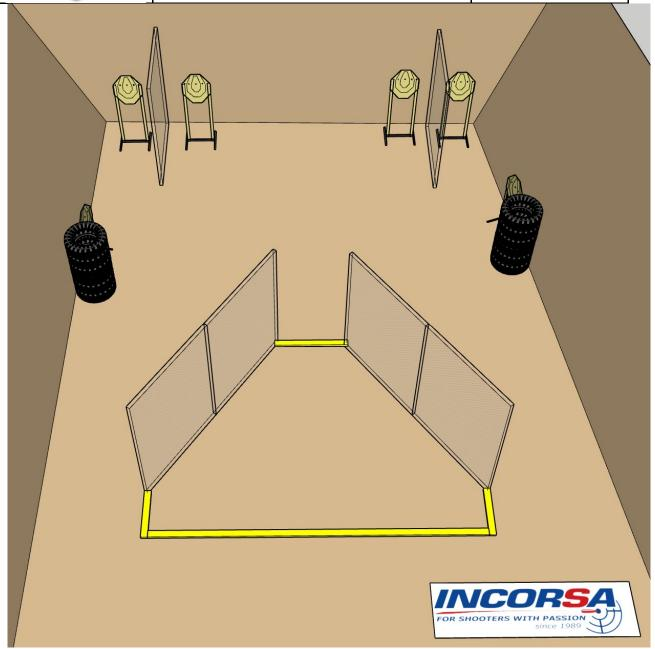




Targets	IPSC Targets	5
	IPSC Mini Poppers	1
Number of rounds to be	11	
scored		
Handgun Ready		
Condition		
Start Position	Standing within the designated area as demonstrated	
Time Starts	Audible signal	
Procedure	At the start signal engage targets. Mini popper activates moving target. Target hides at the rest.	



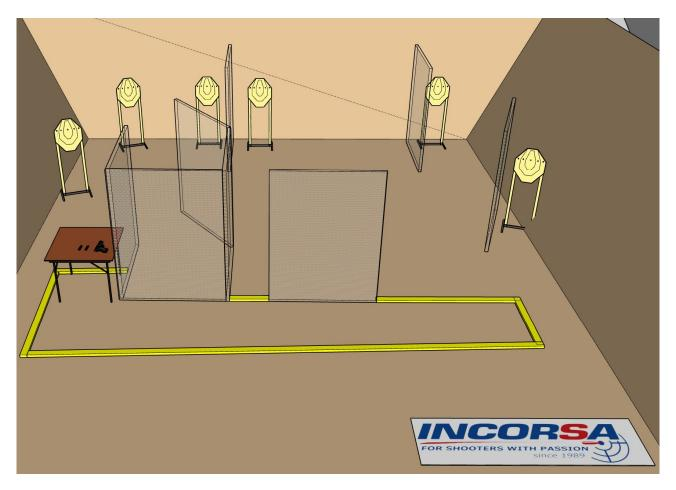




Targets	IPSC Targets	6
Number of rounds to be scored	12	
Handgun Ready Condition		
Start Position	Standing within the designa	ated area as demonstrated
Time Starts	Audible signal	
Procedure	At the start signal engage t	argets



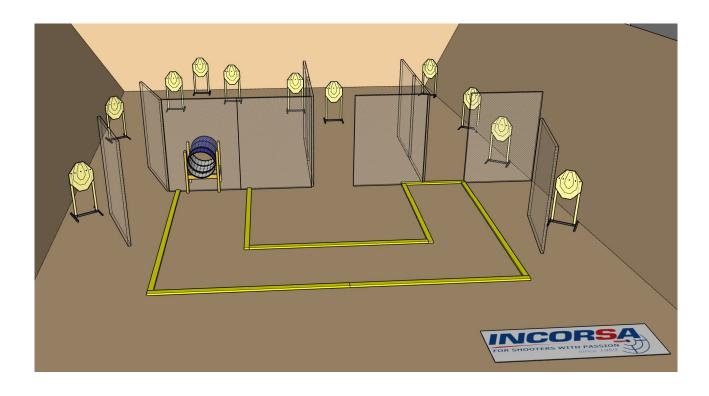




Targets	IPSC Targets	6
Number of rounds to be	12	
scored		
Handgun Ready	Handgun is on the table on the marker, muzzle is pointed	
Condition	downrange, handgun with empty chamber and empty magwell. All needed magazines are on the table	
Start Position	Standing within the designated area as demonstrated	
Time Starts	Audible signal	
Procedure	At the start signal engage targets	



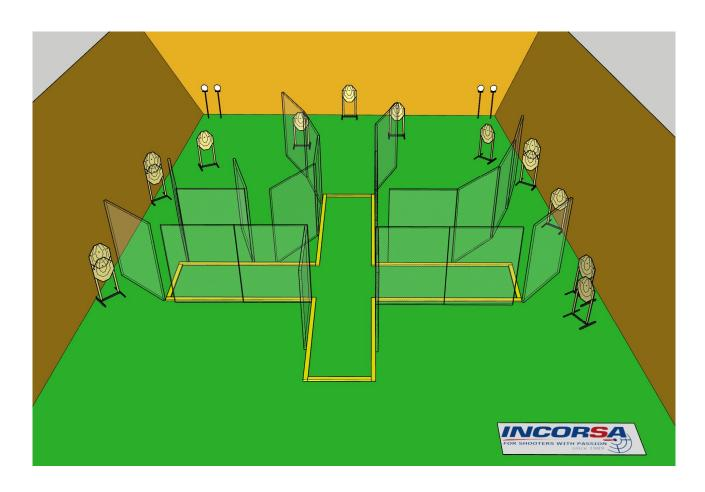




Targets	IPSC Targets	11
Number of rounds to be scored	22	
Handgun Ready Condition		
Start Position	Standing within the designate	ed area as demonstrated
Time Starts	Audible signal	
Procedure	At the start signal engage targets	



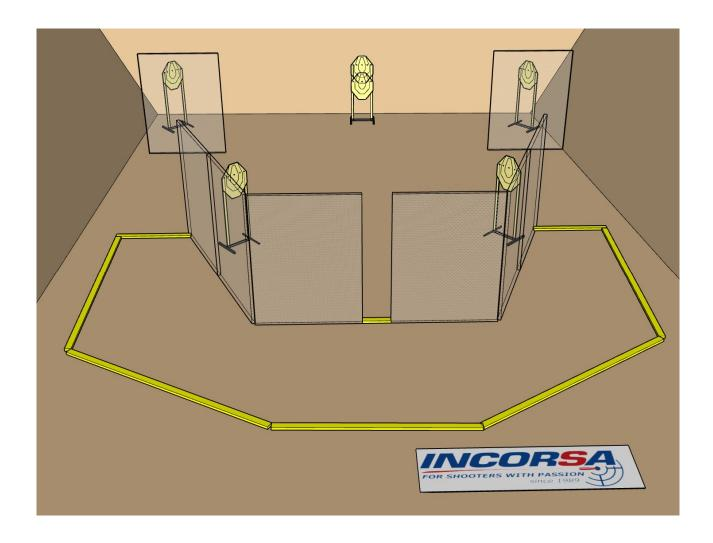




Targets	IPSC Targets	14
_	IPSC Metal Plates	4
Number of rounds to be scored	32	
Handgun Ready Condition		
Start Position	Standing within the designate	ed area as demonstrated
Time Starts	Audible signal	
Procedure	At the start signal engage targ	gets.



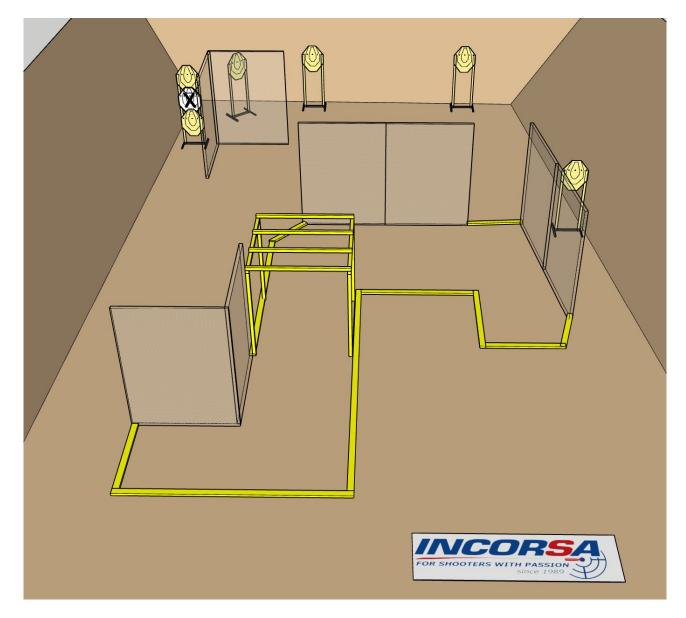




Targets	IPSC Targets	6
Number of rounds to be scored	12	
Handgun Ready Condition		
Start Position	Standing within the designated area as demonstrated	
Time Starts	Audible signal	
Procedure	At the start signal engage targets	



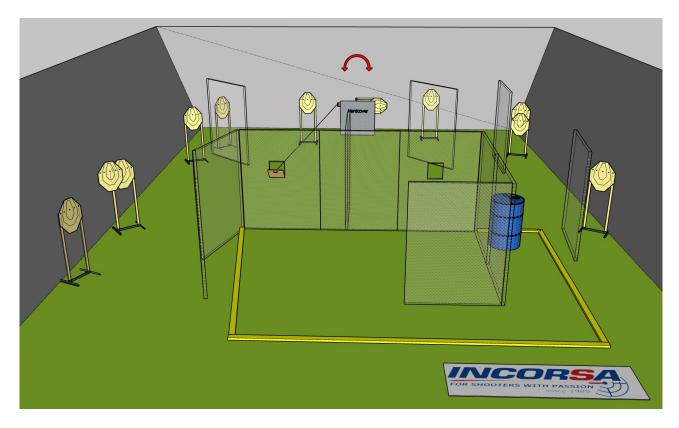




Targets	IPSC Targets	6
	No Shoots	1
Number of rounds to be scored	12	
Handgun Ready Condition		
Start Position	Standing within the designate	ed area as demonstrated
Time Starts	Audible signal	
Procedure	At the start signal engage tar	gets. Stage has Cooper's tunnel







Targets	IPSC Targets	11
Number of rounds to be scored	22	
Handgun Ready Condition	Handgun is on the barrel on the marker, muzzle is pointed downrange, handgun is loaded	
Start Position	Standing within the designated area as demonstrated	
Time Starts	Audible signal	
Procedure	At the start signal engage targets. Shutter activates moving target.  Target stays visible to the end	