
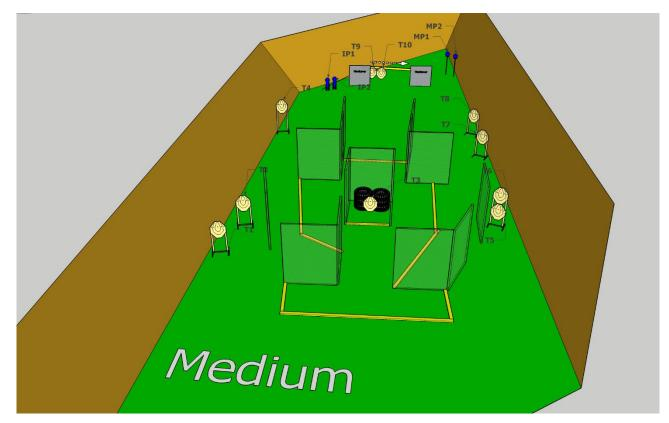


## 7-8 VIII 2021


## Gierałtowice Target Alfa Silesia Shooting Range

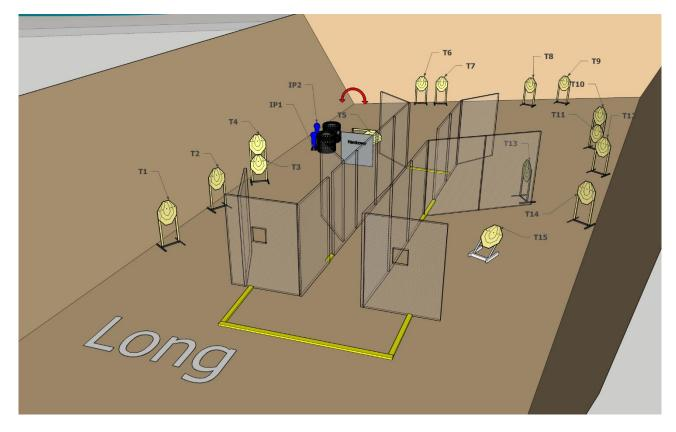
Version	Date	Author	Comments
1.0	2021-07-09	Anatoli	Sent for internal review
1.1	2021-07-11	Anatoli	Sanction Package
1.2	2021-07-11	Anatoli	Fix stage 11 after the review





Targets	IPSC Targets	10	
	IPSC Mini Poppers	2	
	IPSC Metal Plates	2	
Number of rounds to be	24		
scored			
Handgun Ready			
Condition			
Start Position	Standing within the designated area as demonstrated		
Time Starts	Audible signal		
Procedure	At the start signal engage targets. Mini Poppers IP1 or IP2		
	activate targets T9 and T10. Targets T9 and T10 hide at the rest.		
Briefing	Safety angles – 90° left, 90° right, and top of the backstop. We will		
	start scoring, while you're still shooting. Feel free to send your		
	delegate with us to verify your scores.		






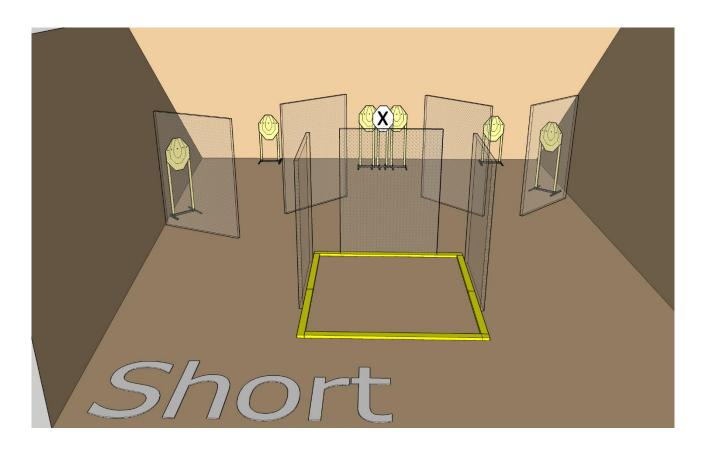
	IPSC Targets	15	
Targets	IPSC Mini Poppers	2	
Number of rounds to be	32		
scored			
Handgun Ready			
Condition			
Start Position	Standing within the designated area as demonstrated		
Time Starts	Audible signal		
Procedure	At the start signal engage targets. Mini Popper IP1 activates		
	moving target T5. Target T5 stays visible to the end.		
Briefing	Safety angles – 90° left, 90° right, and top of the backstop. We will		
	start scoring, while you're still shooting. Feel free to send your		
	delegate with us to verify your scores.		



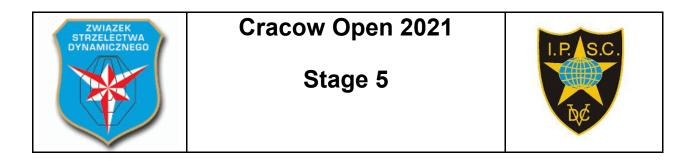


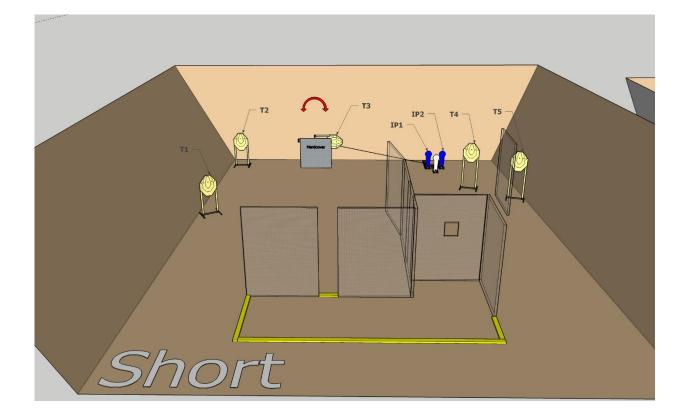
Targets	IPSC Targets	11	
	No Shoots	1	
Number of rounds to be	22		
scored			
Handgun Ready			
Condition			
Start Position	Standing within the designated area as demonstrated		
Time Starts	Audible signal		
Procedure	At the start signal engage targets.		
Briefing	Safety angles – 90° left, 90° right, and top of the backstop. We will		
-	start scoring, while you're still shooting. Feel free to send your		
	delegate with us to verify your scores.		



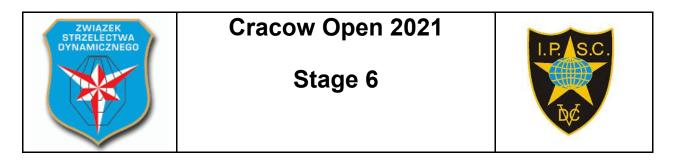


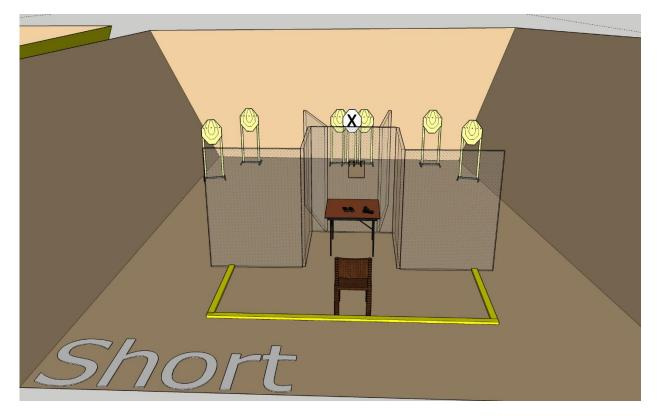
Targets	IPSC Targets	6
Number of rounds to be	12	
scored		
Handgun Ready		
Condition		
Start Position	Standing within the designated area as demonstrated	
Time Starts	Audible signal	
Procedure	At the start signal engage targets	
Briefing	Safety angles – 90° left, 90° right, and top of the backstop. We will	
	start scoring, while you're still shooting. Feel free to send your	
	delegate with us to verify your scores.	






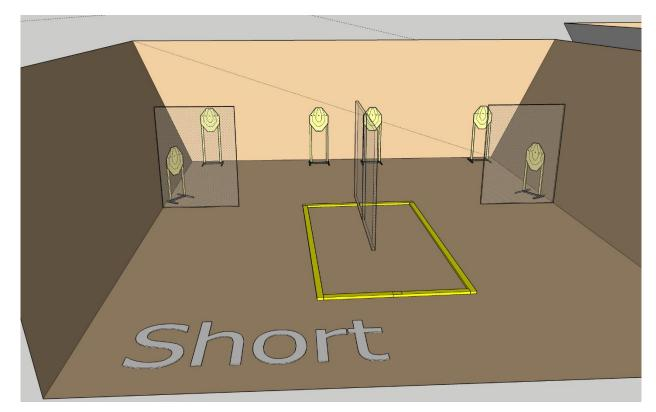
Targets	IPSC Targets	5
	IPSC Mini Poppers	2
	No Shoots	1
Number of rounds to be	11	
scored		
Handgun Ready		
Condition		
Start Position	Standing within the designated area as demonstrated	
Time Starts	Audible signal	
Procedure	At the start signal engage targets. Mini popper IP1 activates	
moving target T3. Target T3 hides at the rest.		ides at the rest.
Briefing	Safety angles – 90° left, 90° right, and top of the backstop. We will	
	start scoring, while you're still shooting. Feel free to send your	
	delegate with us to verify your scores.	



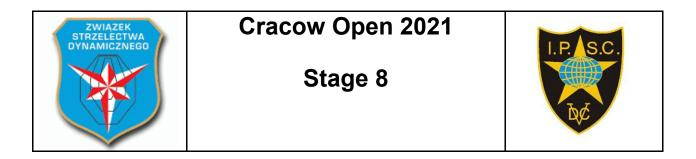


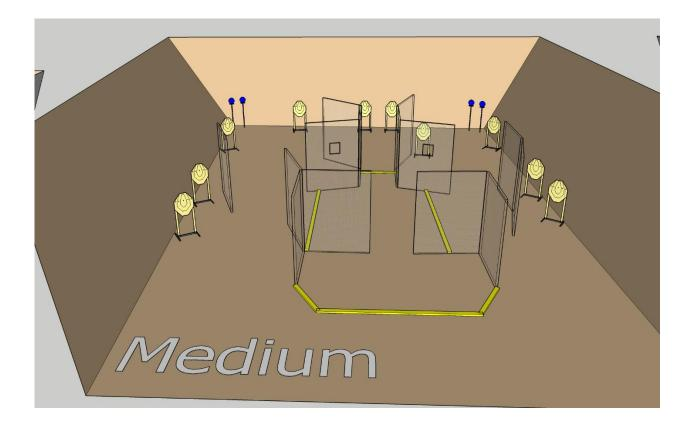
Targets	IPSC Targets	6
	No Shoots	1
Number of rounds to be scored	12	
Handgun Ready Condition	Handgun is on the table on the marker, muzzle is pointed downrange, handgun with empty chamber and empty magwell. All needed magazines are on the table	
Start Position	Sitting on the chair with back touching the back of the chair as demonstrated.	
Time Starts	Audible signal	
Procedure	At the start signal engage targets	
Briefing	Safety angles – 90° left, 90° right, and top of the backstop. We will start scoring, while you're still shooting. Feel free to send your delegate with us to verify your scores.	






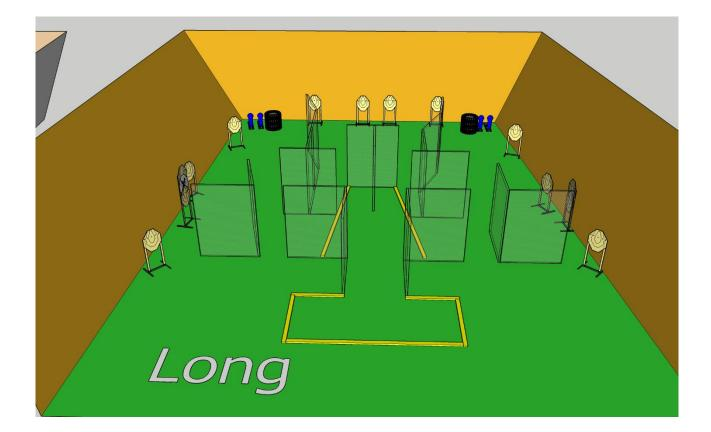
Targets	IPSC Targets	6	
Number of rounds to be	12		
scored			
Handgun Ready			
Condition			
Start Position	Standing within the designated area as demonstrated		
Time Starts	Audible signal		
Procedure	At the start signal engage targets		
Briefing	Safety angles – 90° left, 90° right, and top of the backstop. We will		
		rt scoring, while you're still shooting. Feel free to send your	
delegate with us to verify your scores.		r scores.	



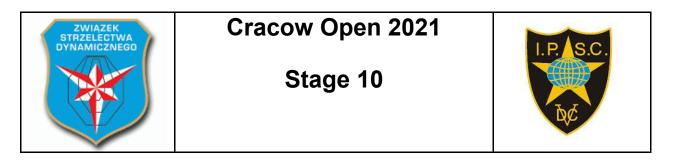


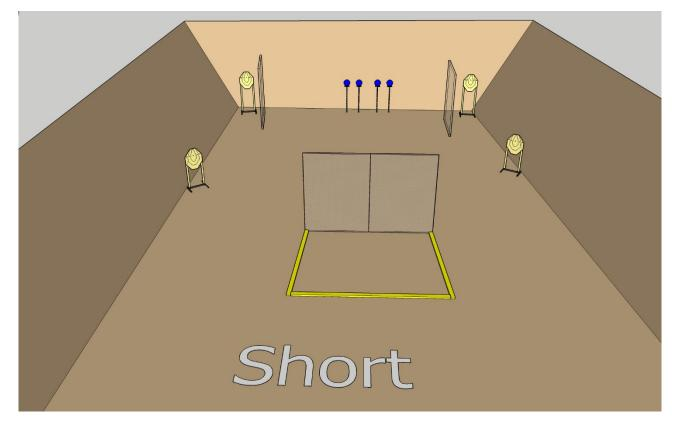
Targets	IPSC Targets	10
	IPSC Metal Plates	4
Number of rounds to be	24	
scored		
Handgun Ready		
Condition		
Start Position	Standing within the designated area as demonstrated	
Time Starts	Audible signal	
Procedure	At the start signal engage targets	
Briefing	Safety angles – 90° left, 90° right, and top of the backstop. We will	
-	start scoring, while you're still shooting. Feel free to send your	
	delegate with us to verify your scores.	



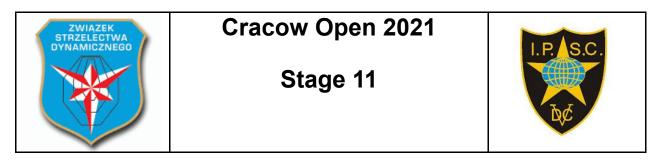


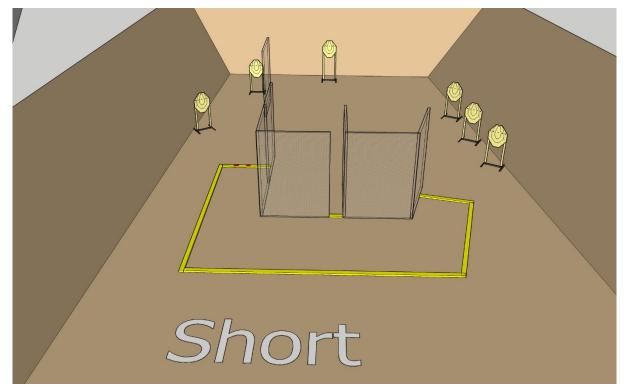
Targets	IPSC Targets	14	
-	IPSC Mini Poppers	4	
	No Shoots	1	
Number of rounds to be	32		
scored			
Handgun Ready			
Condition			
Start Position	Standing within the designated area as demonstrated		
Time Starts	Audible signal		
Procedure	At the start signal engage targets.		
Briefing	Safety angles – 90° left, 90° right, and top of the backstop. We will		
	start scoring, while you're still shooting. Feel free to send your		
	delegate with us to verify your scores.		






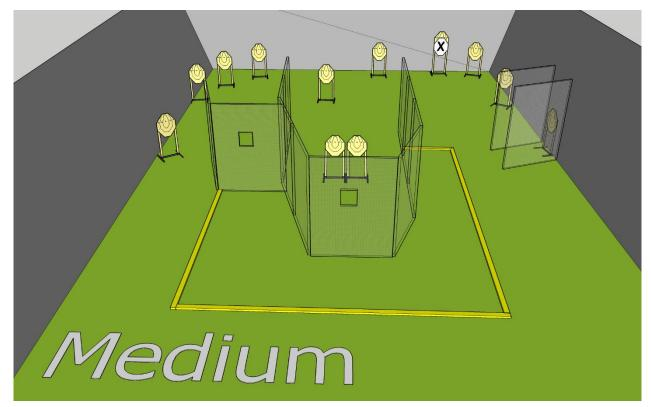
Targets	IPSC Targets	4	
	IPSC Metal Plates	4	
Number of rounds to be	12		
scored			
Handgun Ready			
Condition			
Start Position	Standing within the designated area as demonstrated		
Time Starts	Audible signal		
Procedure	At the start signal engage targets		
Briefing	Safety angles – 90° left, 90° right, and top of the backstop. We will		
-	start scoring, while you're still shooting. Feel free to send your		
	delegate with us to verify your scores.		





Targets	IPSC Targets	6	
Number of rounds to be	12		
scored			
Handgun Ready	Handgun with empty chambe	r and empty magwell and holstered	
Condition			
Start Position	Standing within the designated area with toes touching markers		
	as demonstrated		
Time Starts	Audible signal		
Procedure	At the start signal engage targets. Stage has Cooper's tunnel		
Briefing	Safety angles – 90° left, 90° right, and top of the backstop. We will		
-	start scoring, while you're still	shooting. Feel free to send your	
	delegate with us to verify your scores.		





Targets	IPSC Targets	12
	No Shoots	1
Number of rounds to be	24	
scored		
Handgun Ready		
Condition		
Start Position	Standing within the designated area as demonstrated	
Time Starts	Audible signal	
Procedure	At the start signal engage targets.	
Briefing	Safety angles – 90° left, 90° right, and top of the backstop. We will	
	start scoring, while you're still shooting. Feel free to send your	
	delegate with us to verify your scores.	