





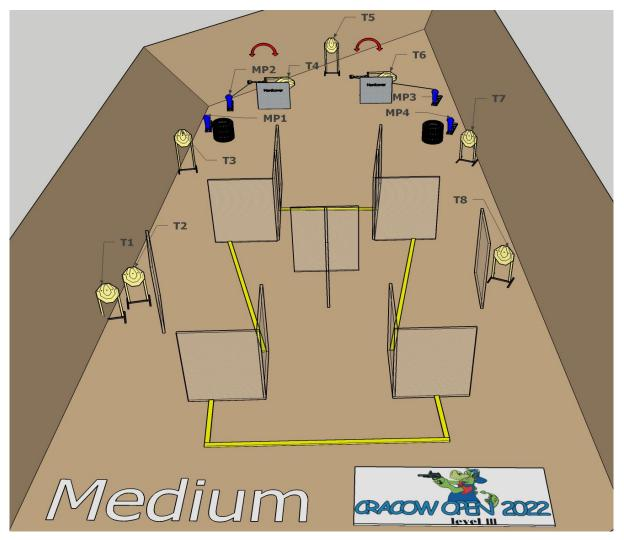


6-7 VIII 2022

Przyszowice Target Alfa Silesia Shooting Range







Targets	IPSC Targets	8
	IPSC Mini Poppers	4
Number of rounds to be	20	
scored		
Handgun Ready		
Condition		
Start Position	Standing within the designated area as demonstrated	
Time Starts	Audible signal	
Procedure	At the start signal engage targets. Mini Popper MP2 activates	
	target T4. Mini Popper MP3 activates target T6. All moving targets	
	remain visible at rest.	
Briefing	Safety angles – 90° left, 90° right, and top of the backstop. We will	
	start scoring, while you're still	shooting. Feel free to send your
	delegate with us to verify you	r scores.



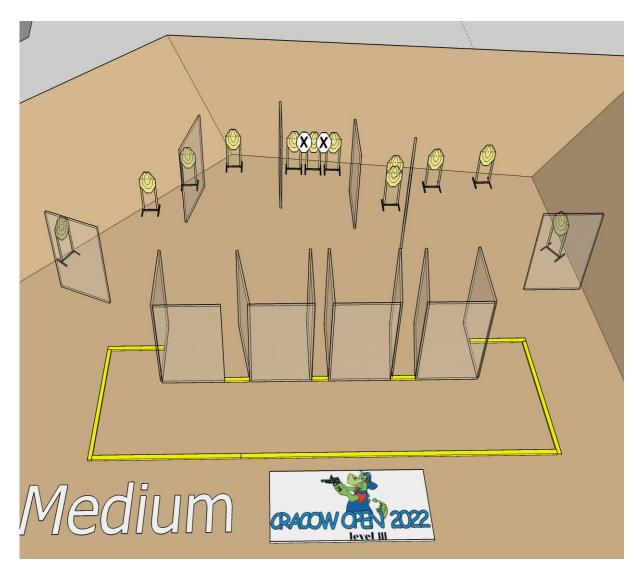




Targets	IPSC Targets	12
	IPSC Metal Plates	6
Number of rounds to be	30	
scored		
Handgun Ready		
Condition		
Start Position	Standing within the designate	ed area as demonstrated
Time Starts	Audible signal	
Procedure	At the start signal engage targets.	
Briefing	Safety angles – 90° left, 90° right, and top of the backstop. We will	
	start scoring, while you're still shooting. Feel free to send your	
	delegate with us to verify your scores.	







Targets	IPSC Targets	12
	No Shoots	2
Number of rounds to be	24	
scored		
Handgun Ready		
Condition		
Start Position	Standing within the designated area as demonstrated	
Time Starts	Audible signal	
Procedure	At the start signal engage targets.	
Briefing	Safety angles – 90° left, 90° right, and top of the backstop. We will	
	start scoring, while you're still shooting. Feel free to send your	
	delegate with us to verify your scores.	



Cracow Open 2022

Stage 4

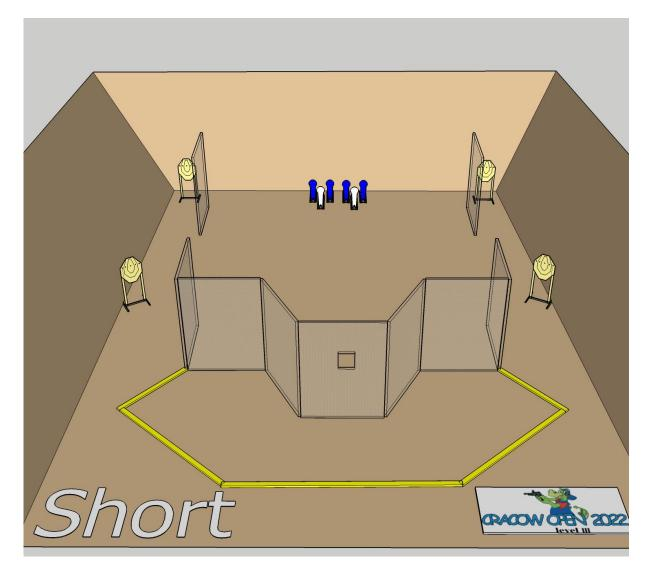




Targets	IPSC Targets	6
Number of rounds to be scored	12	
Handgun Ready Condition	Handgun is on the table on the marker, muzzle is pointed downrange, handgun with empty chamber and empty magwell. All needed magazines are on the table	
Start Position	Sitting on the chair, hands on laps as demonstrated	
Time Starts	Audible signal	
Procedure	At the start signal engage targets.	
Briefing		ight, and top of the backstop. We will shooting. Feel free to send your r scores.



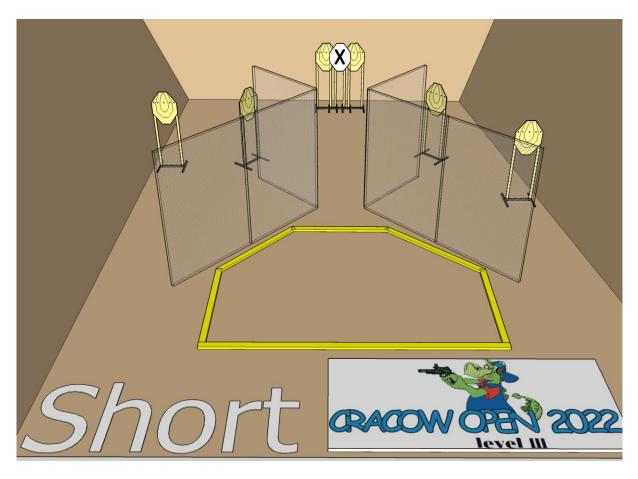




Targets	IPSC Targets	4
	IPSC Mini Poppers	4
	No Shoots	2
Number of rounds to be	12	
scored		
Handgun Ready		
Condition		
Start Position	Standing within the designated area as demonstrated	
Time Starts	Audible signal	
Procedure	At the start signal engage targets.	
Briefing	Safety angles – 90° left, 90° right, and top of the backstop. We will	
	start scoring, while you're still shooting. Feel free to send your	
	delegate with us to verify your scores.	







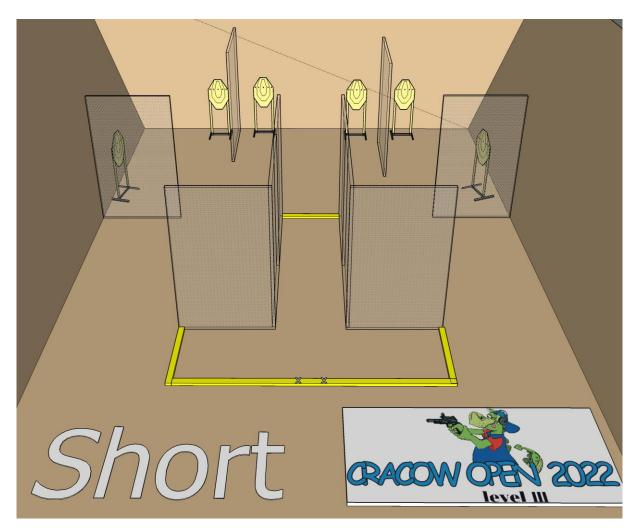
Targets	IPSC Targets	6
	No Shoots	1
Number of rounds to be	12	
scored		
Handgun Ready		
Condition		
Start Position	Standing within the designated area as demonstrated	
Time Starts	Audible signal	
Procedure	At the start signal engage targets.	
Briefing	Safety angles – 90° left, 90° right, and top of the backstop. We will	
	start scoring, while you're still shooting. Feel free to send your	
	delegate with us to verify your scores.	



Cracow Open 2022

Stage 7





Targets	IPSC Targets	6
Number of rounds to be	12	
scored		
Handgun Ready		
Condition		
Start Position	Standing with heels touching	the marker as demonstrated
Time Starts	Audible signal	
Procedure	At the start signal engage targets.	
Briefing	Safety angles – 90° left, 90° right, and top of the backstop. We will	
	start scoring, while you're still shooting. Feel free to send your	
	delegate with us to verify your scores.	



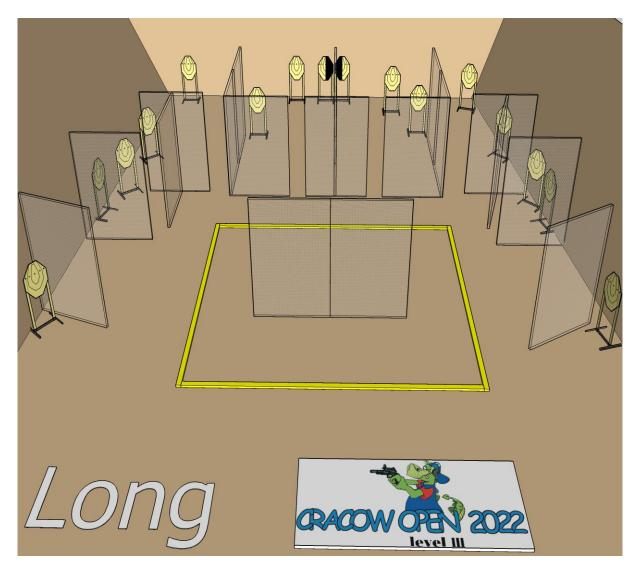




Targets	IPSC Targets	12
Number of rounds to be	24	
scored		
Handgun Ready		
Condition		
Start Position	Standing within the designate	ed area as demonstrated
Time Starts	Audible signal	
Procedure	At the start signal engage targets.	
Briefing	Safety angles – 90° left, 90° right, and top of the backstop. We will	
	start scoring, while you're still shooting. Feel free to send your	
	delegate with us to verify your scores.	



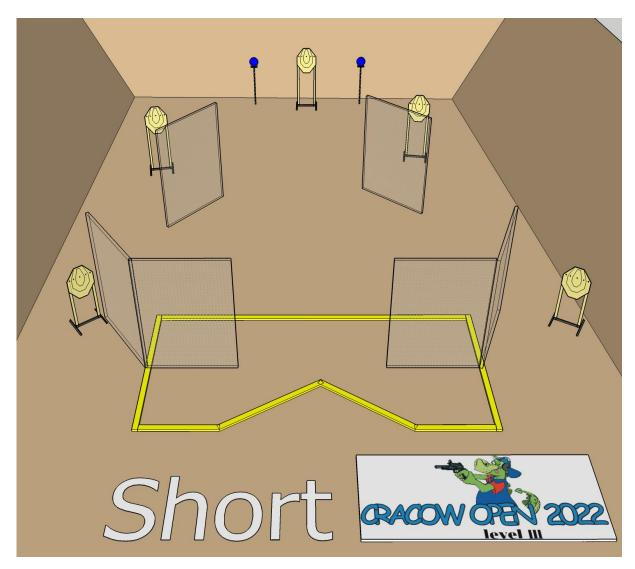




Targets	IPSC Targets	16
Number of rounds to be	32	
scored		
Handgun Ready		
Condition		
Start Position	Standing within the designate	ed area as demonstrated
Time Starts	Audible signal	
Procedure	At the start signal engage targets.	
Briefing	Safety angles – 90° left, 90° right, and top of the backstop. We will	
	start scoring, while you're still shooting. Feel free to send your	
	delegate with us to verify your scores.	



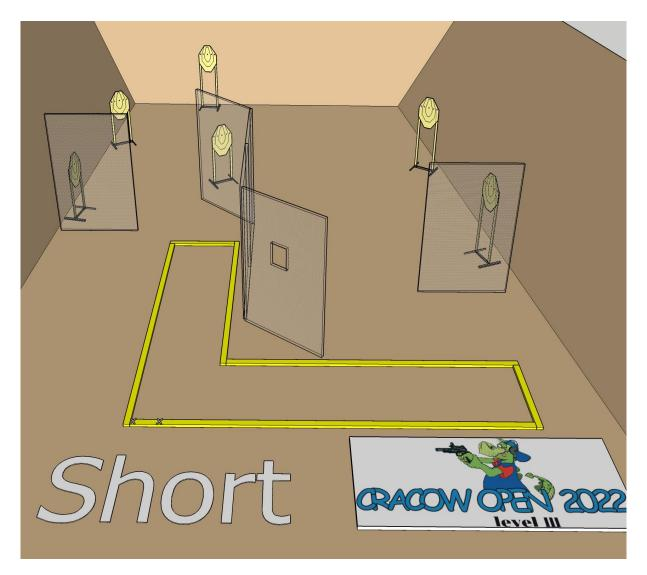




Targets	IPSC Targets	5
	IPSC Metal Plates	2
Number of rounds to be	12	
scored		
Handgun Ready		
Condition		
Start Position	Standing within the designated area as demonstrated	
Time Starts	Audible signal	
Procedure	At the start signal engage targets.	
Briefing	Safety angles – 90° left, 90° right, and top of the backstop. We will	
	start scoring, while you're still shooting. Feel free to send your	
	delegate with us to verify your scores.	



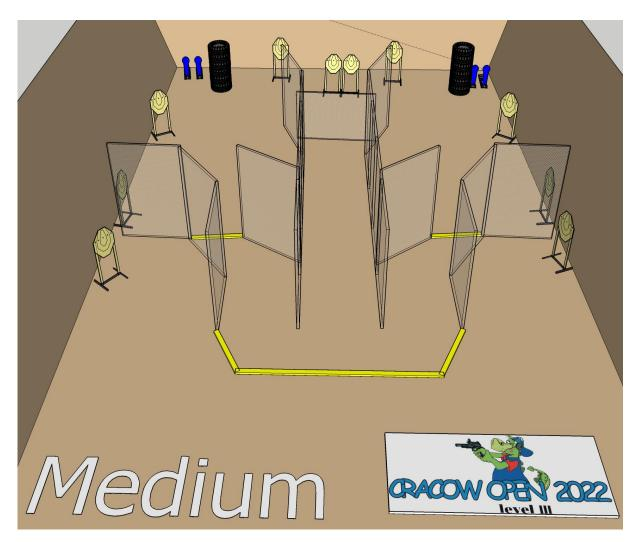




Targets	IPSC Targets	6
Number of rounds to be	12	
scored		
Handgun Ready	Handgun holstered, chamber and magwell empty	
Condition		
Start Position	Standing with heels touching the marker as demonstrated	
Time Starts	Audible signal	
Procedure	At the start signal engage targets.	
Briefing	Safety angles – 90° left, 90° right, and top of the backstop. We will	
		I shooting. Feel free to send your
	delegate with us to verify you	ır scores.







Targets	IPSC Targets	10
	IPSC Mini Poppers	4
Number of rounds to be	24	
scored		
Handgun Ready		
Condition		
Start Position	Standing within the designate	d area as demonstrated
Time Starts	Audible signal	
Procedure	At the start signal engage targets.	
Briefing	Safety angles – 90° left, 90° right, and top of the backstop. We will	
	start scoring, while you're still shooting. Feel free to send your	
	delegate with us to verify your scores.	