





Handgun

5-6 VIII 2023

Bochnia MCS Shooting Range



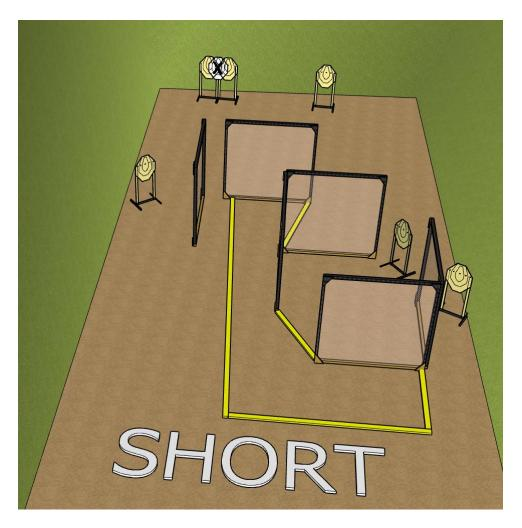








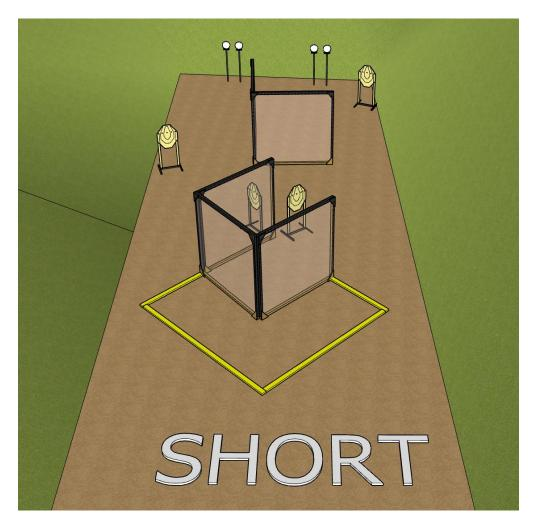




Targets	IPSC Targets	6
	No Shoots	1
Number of rounds to be	12	
scored		
Handgun Ready		
Condition		
Start Position	Standing within the designated area as demonstrated	
Time Starts	Audible signal	
Procedure	At the start signal engage targets.	
Briefing	Safety angles – 90° left, 90° right, and top of the backstop. We will	
	start scoring while you're still shooting. You can send a delegate	
	with us to verify your scores.	



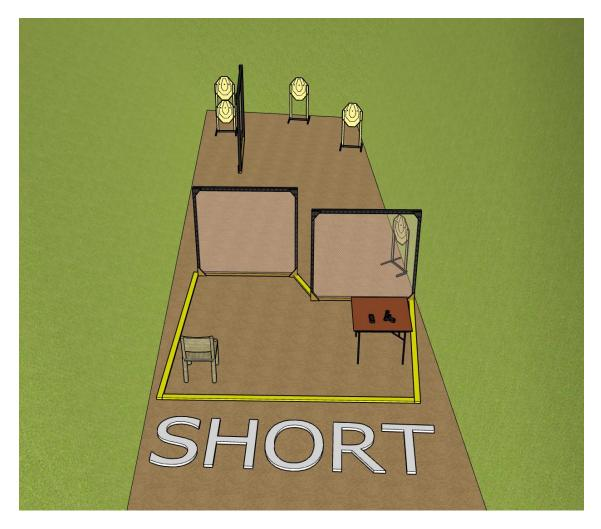




Targets	IPSC Targets	4
	IPSC Metal Plates	4
Number of rounds to be	12	
scored		
Handgun Ready		
Condition		
Start Position	Standing within the designated area as demonstrated	
Time Starts	Audible signal	
Procedure	At the start signal engage targets.	
Briefing	Safety angles – 90° left, 90° right, and top of the backstop. We will	
	start scoring while you're still shooting. You can send a delegate	
	with us to verify your scores.	








Targets	IPSC Targets	5
Number of rounds to be	10	
scored		
Handgun Ready	Handgun is on the table on the marker, muzzle is pointed	
Condition	downrange, handgun with empty chamber and empty magwell. All	
	needed magazines are on the	e table
Start Position	Sitting on the chair, hands on laps as demonstrated	
Time Starts	Audible signal	
Procedure	At the start signal, engage targets using strong hand only	
Briefing	Safety angles – 90° left, 90° right, and top of the backstop. We will	
	start scoring while you're still	shooting. You can send a delegate
	with us to verify your scores.	_



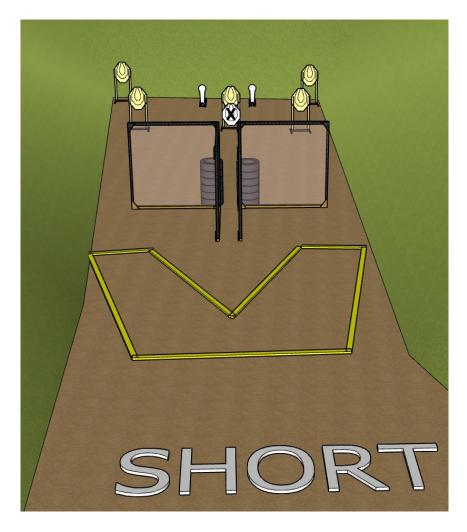




Targets	IPSC Targets	11
	IPSC Mini Poppers	1
Number of rounds to be	23	
scored		
Handgun Ready		
Condition		
Start Position	Standing within the designated area as demonstrated	
Time Starts	Audible signal	
Procedure	At the start signal, engage targets. Mini Popper activates moving	
	target, that remains visible at rest.	
Briefing	Safety angles – 90° left, 90° right, and top of the backstop. We will	
	start scoring while you're still shooting. You can send a delegate	
	with us to verify your scores.	








Targets	IPSC Targets	5
	IPSC Mini Poppers	2
	No Shoots	1
Number of rounds to be	12	
scored		
Handgun Ready		
Condition		
Start Position	Standing within the designated area as demonstrated	
Time Starts	Audible signal	
Procedure	At the start signal engage targets.	
Briefing	Safety angles – 90° left, 90° right, and top of the backstop. We will	
	start scoring while you're still shooting. You can send a delegate	
	with us to verify your scores.	



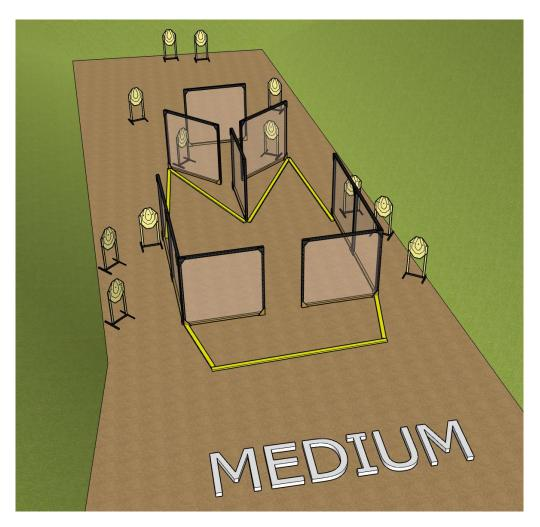




Targets	IPSC Targets	16
	No Shoots	2
Number of rounds to be	32	
scored		
Handgun Ready		
Condition		
Start Position	Standing within the designated area as demonstrated	
Time Starts	Audible signal	
Procedure	At the start signal engage targets.	
Briefing	Safety angles – 90° left, 90° right, and top of the backstop. We will	
	start scoring while you're still shooting. You can send a delegate	
	with us to verify your scores.	



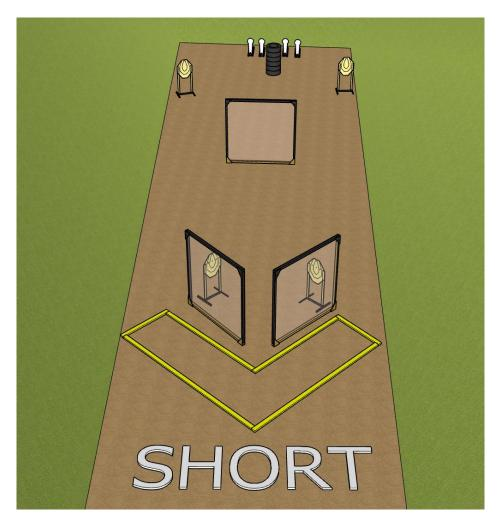




Targets	IPSC Targets	12
Number of rounds to be	24	
scored		
Handgun Ready		
Condition		
Start Position	Standing within the designated area as demonstrated	
Time Starts	Audible signal	
Procedure	At the start signal engage targets.	
Briefing	Safety angles – 90° left, 90° right, and top of the backstop. We will	
	start scoring while you're still shooting. You can send a delegate	
	with us to verify your scores.	



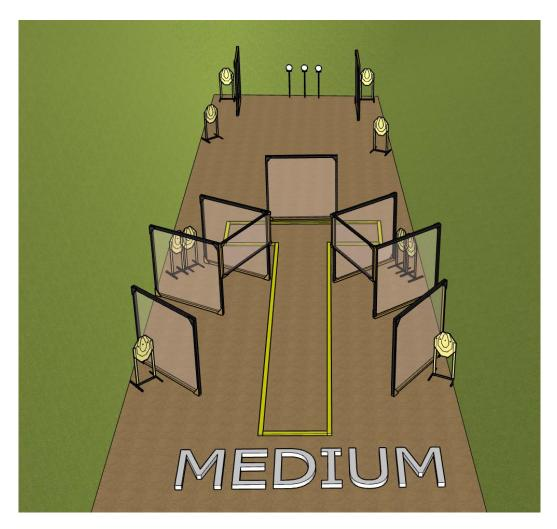




Targets	IPSC Targets	4
	IPSC Mini Poppers	4
Number of rounds to be	12	
scored		
Handgun Ready		
Condition		
Start Position	Standing within the designated area as demonstrated	
Time Starts	Audible signal	
Procedure	At the start signal engage targets.	
Briefing	Safety angles – 90° left, 90° right, and top of the backstop. We will	
	start scoring while you're still shooting. You can send a delegate	
	with us to verify your scores.	



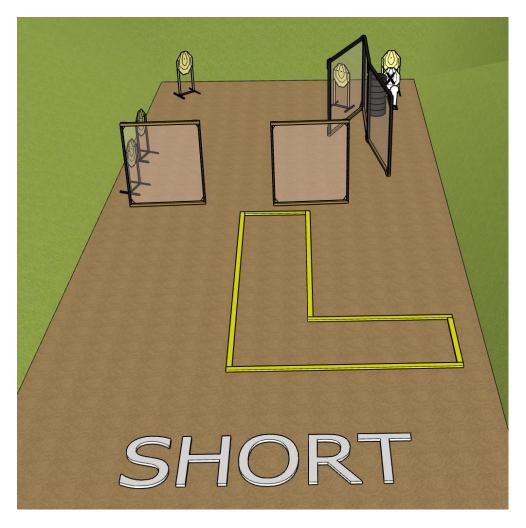




Targets	IPSC Targets	10
	IPSC Metal Plates	3
Number of rounds to be	23	
scored		
Handgun Ready		
Condition		
Start Position	Standing within the designated area as demonstrated	
Time Starts	Audible signal	
Procedure	At the start signal engage targets.	
Briefing	Safety angles – 90° left, 90° right, and top of the backstop. We will	
	start scoring while you're still shooting. You can send a delegate	
	with us to verify your scores.	



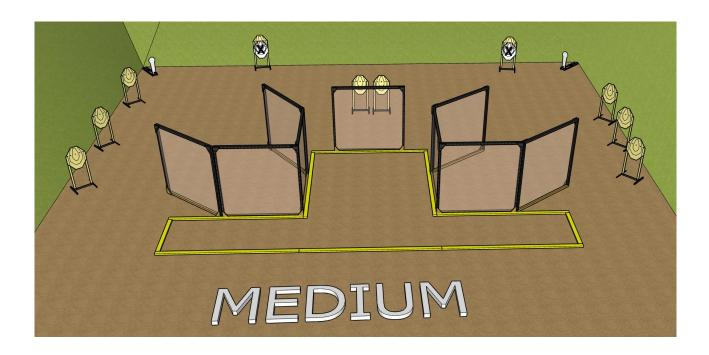




Targets	IPSC Targets	5
	IPSC Mini Poppers	1
	No Shoots	1
Number of rounds to be	11	
scored		
Handgun Ready		
Condition		
Start Position	Standing within the designated area as demonstrated	
Time Starts	Audible signal	
Procedure	At the start signal engage targets.	
Briefing	Safety angles – 90° left, 90° right, and top of the backstop. We will	
	start scoring while you're still shooting. You can send a delegate	
	with us to verify your scores.	








Targets	IPSC Targets	10
	IPSC Mini Poppers	2
	No Shoots	2
Number of rounds to be	22	
scored		
Handgun Ready		
Condition		
Start Position	Standing within the designated area as demonstrated	
Time Starts	Audible signal	
Procedure	At the start signal engage targets.	
Briefing	Safety angles – 90° left, 90° right, and top of the backstop. We will	
	start scoring while you're still shooting. You can send a delegate	
	with us to verify your scores.	



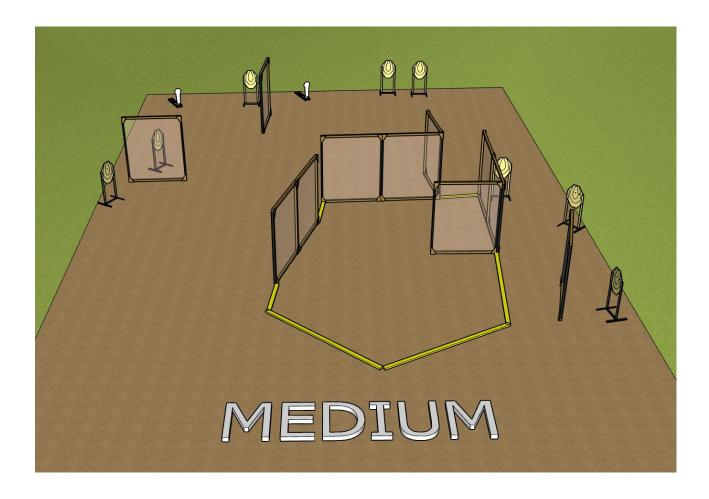




Targets	IPSC Targets	10
	IPSC Mini Poppers	4
	No Shoots	2
Number of rounds to be	24	
scored		
Handgun Ready		
Condition		
Start Position	Standing within the designated area as demonstrated	
Time Starts	Audible signal	
Procedure	At the start signal engage targets.	
Briefing	Safety angles – 90° left, 90° right, and top of the backstop. We will	
	start scoring while you're still shooting. You can send a delegate	
	with us to verify your scores.	



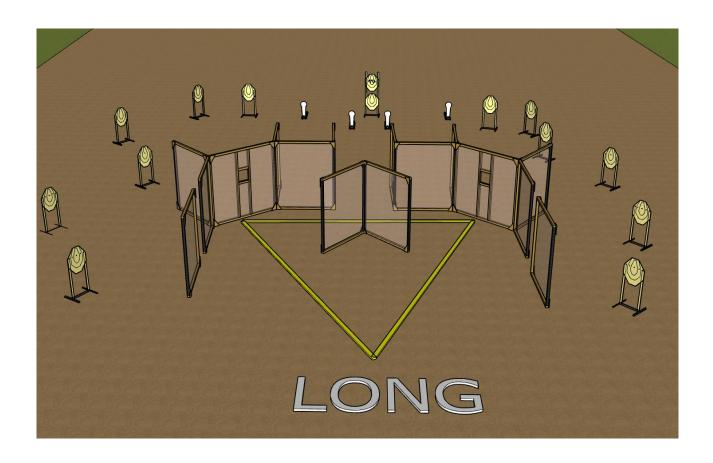




Targets	IPSC Targets	8	
	IPSC Mini Poppers	2	
Number of rounds to be	18		
scored			
Handgun Ready			
Condition			
Start Position	Standing within the designated area as demonstrated		
Time Starts	Audible signal		
Procedure	At the start signal engage targets.		
Briefing	Safety angles – 90° left, 90° right, and top of the backstop. We will		
	start scoring while you're still shooting. You can send a delegate		
	with us to verify your scores.		







Targets	IPSC Targets	14	
	IPSC Mini Poppers	4	
Number of rounds to be	32		
scored			
Handgun Ready			
Condition			
Start Position	Standing within the designated area as demonstrated		
Time Starts	Audible signal		
Procedure	At the start signal engage targets.		
Briefing	Safety angles – 90° left, 90° right, and top of the backstop. We will		
	start scoring while you're still shooting. You can send a delegate		
	with us to verify your scores.		